


Impulse Tools





Tightening and Assembly Technology for Production Optimisation



Service Features

- Proven torque application tools and top-class EC tightening systems
- Profound personal Advice
- Competent support on site
- ► Effective user training

?

Ē

고고

Meaning of pictograms/symbols

new in catalog/assortment

with microprocessor / elec-

- ► Individual demonstration, trial installation, commissioning
- ► Authorised testing, calibration and certification
- Professional maintenance / repair
- ► Information newsletter (@)

callv driven

clockwise)

parts

DIN 3126 E 6.3

to EU regulation

Suitable for bits with 1/4"

hexagonal drive according to

Optional components / spare

with CE marking according

Suitable for digitalised ma-

nufacturing (Industry 4.0)

with air motor / pneumati-

with hardwired signal trans-

About us

With highly developed torque systems for controlled fastener tightening, ZEMO supports the efficiency of industrial manufacturing processes. This includes selected assembly tools and innovative measuring technology in recognised industrial quality. From tried and tested torque wrenches to excellent testing devices, powerful pneumatic tools and ultra-modern EC tightening systems to individual special solutions according to drawings.

In particular, ZEMO offers you profound personal advice as well as far-reaching service - from individual demonstrations and competent on-site support to authorised calibration and certification to expert repair and maintenance.

The renowned brand tools have been used successfully for decades in vehicle assembly, in mechanical engineering, but also in the aerospace industry and many other branches of industry.

ZEMO's high-class product line reflects the tools preferred in industrial manufacturing and is complemented by reliable pneumatic wrenches for maintenance and repair work (automotive).

EISENMANN

HATZ

KERMI

PORSCHE

Customer references (selection) ATEK **FESTO** GRÌMME GRAMMER Honeywell **Ĵ**UNGHEINRICH JOHN DEERE MAN ΟΡΕ **R**rosenbauer **SIEMENS** RENK

- Efficient bolting technology
- ► Controlled tightening results
- ► Lean production
- **Service Quality Competence**



Impulse Tools – Content



General Info Impulse tool technology



Battery-powered impulse w without/with shut-off



Pneumatic impulse wrench without/with shut-off



PokaYoke pneum. tightenin with electronically controlled



Pneum. EC Tightening Syst with torque/pulse count cor



Electr. EC Tightening Syster with torque control and and



Pneum. EC Tightening Syst with torque/angle/pulse cou



Accessories Power sockets with sleeve



Accessories





2

tronically controlled (EC) mission Uses radio standard IEEE supports barcode reader (barcode scanner) Z Documenting system / prowith rotation angle function tocol printing possible Works in both directions Can be networked data-wise of rotation / right-left re-/ Ethernet interface versable only works in the specified direction of rotation (here:

E 6.3

3/

4.0

with USB port

802.11 (WLAN)

- Uses Bluetooth standard IEEE 802.15.1
- Operates on battery or rechargeable battery



2011/65/EU

www.zemo-tools.de

Complies with Hazardous

Substances Directive

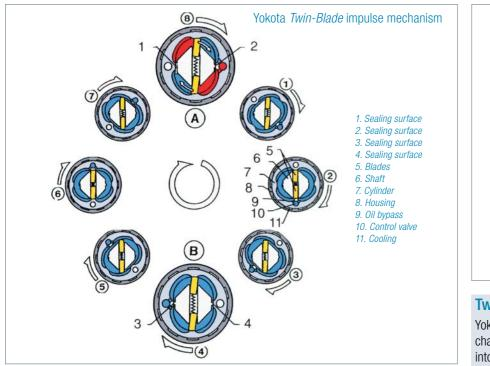


rrenches
es 18
g system d shut-off 26
em ntrol 28
n Ile monitoring 34
em Int control 40
drive 42





Yokota Hydraulic Impulse Tool Technology



Hi-Tec impulse wrenches in assembly and manufacturing

Impulse wrenches are sophisticated tools and offer not only the high working speed but also the control of the torque.

Yokota supplies high-quality tightening tools that are manufactured according to the requirements of today's production plants. The modern technology is based on a first-class production system and 90 years of experience.

Yokota impulse wrenches are used by industry worldwide in bolting applications. The nutrunners have a low noise level, low vibration, a favourable weight/power ratio, integrated cooling of the impulse unit and – especially important - they have no reaction torque. Especially for medium torques, the advantages of impulse wrenches are significant:

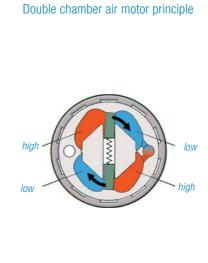
- ► Fast screw-in speed
- ► Narrow torque tolerance
- ▶ One-hand operation
- Low vibration
- Free from reaction torque
- Low setting losses

High repeatability

With the pneumatic impulse wrench, power is transmitted indirectly: the air motor delivers its power to the impulse cylinder, where a special hydraulic fluid is strongly compressed for a short time. The pressure impulse generated in this way acts on the blades of the drive axle. The hydraulic flow from the primary to the secondary chambers is controlled via an oil bypass with a torque adjustment valve. This allows the torque output to be adjusted very precisely and a high level of repeatability is achieved.

Since the high-frequency pulses are too weak to set the tool itself in rotation, there is virtually no reaction torque. This means that impulse wrenches can be operated with just one hand and no supports or counterholders are needed, even at high torques.

In the sum of its features, the advantages of the impulse wrench are unsurpassed in productivity, ergonomics and reliability. Particularly effective in terms of quality is the low setting behaviour when tightening, as the fastener already has to "work" during the screwing-in process.



Twin-Blade Impulse Unit

Yokota's patented Twin-Blade impulse mechanism separates the hydraulic cylinder into two opposing chambers. The impulse (hydraulic pressure) acts on both blades simultaneously. This results in a stable high impulse, which leads to high torque performance when bolting.

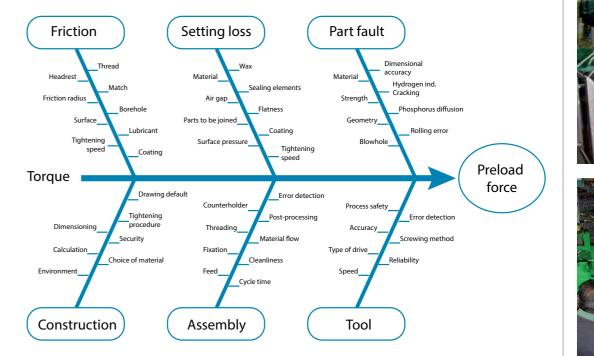
The mechanism emits one pulse per revolution. During phases 1-3 and 5-7, the hydraulic fluid can flow freely and there is no oil pressure build-up. In phase 4 (B) there is also no oil pressure build-up because the sealing surfaces on the shaft and in the cylinder cross. Only in phase 8 (A) do the sealing surfaces seal and oil pressure builds up. The duration of the oil pressure build-up and thus also the duration of the impulse is very short. The impulse is transferred to the drive axle through the plates and this causes a build-up of torgue at the tightening process.

A "bypass" with an adjustment valve is installed between the primary pressure chamber with the high oil pressure and the secondary low-pressure chamber. During the impulse, hydraulic fluid flows from the high pressure chamber to the low pressure chamber. By changing the cross-section of this valve, one adjusts the power output (torque) of the screwdriver. The transmission of power by means of hydraulic fluid keeps the noise level low and reduces vibration.





ZEMO Vertriebs GmbH • Ausschläger Weg 41 • 20537 Hamburg • Germany



The right tool

Bolted joints are complex physical structures in which numerous influencing factors are co-determining. Most of the applied torque is absorbed by the head and thread friction. Only a small part of about 10% is directly converted into pretensioning force. Basically, the softer the bolt joint, the higher the friction losses and the lower the preload achieved.

Studies in automotive manufacturing have shown that the bolting pro-Thus, each bolted joint must be considered individually, as the main cesses take up 10% of the total manufacturing time. Working with variables mentioned in the above diagram have a different weighting faster tools saves assembly time! depending on the bolted joint. The "correct" assessment requires a lot of experience and knowledge. Our competent team will be happy to help you select the appropriate tool.

Faster tool – shorter assembly times

In the manufacturing process, the use of tools serves two primary objectives - cost reduction and competitiveness. To achieve this, four elements must be optimally balanced:

- Productivity
- Ergonomics
- Reliability
- ► Quality

Impulse wrenches are used worldwide in industrial bolting technology. The tool itself is small, light and suitable for one-hand operation

Another advantage is the reaction-free behaviour of the impulse wrench. Musculoskeletal illnesses such as RSI are avoided compared to other pneumatic nutrunners. The use of impulse wrenches reduces health complaints of the operating personnel and the corresponding fi-

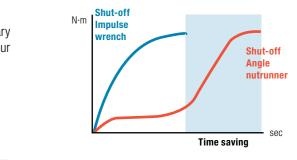




nancial risks to a minimum. A major advantage of impulse wrenches is the fast wrenching time. This makes it possible to increase the speed of the assembly process. With impulse wrenches one achieves optimal pretensioning force and reduced setting losses.

Save time – increase productivity

To generate torgue, impulse wrenches can operate at high speeds by using hydraulic components. This allows the required torque to be achieved in fractions of a second.

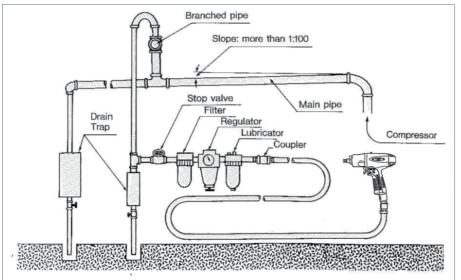


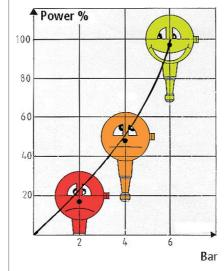
- Compared to angle shut-off wrenches, impulse wrenches reach the target torque (horizontal course of the torque curve) almost twice as fast.



1

Yokota – High Tec & Know How





Hi-Tec Impulse Tools

Yokota impulse wrenches are suitable for all types of bolted joints – hard or soft. They are used wherever fast and precise screwing is required. They are free of reaction torque and thus significantly reduce the risk of musculoskeletal disorders such as RSI or similar.

The Yokota impulse wrench range is constantly expanding. It ranges from 2 N·m for M3 screws up to 600 N·m for M24 bolts. The variety of versions and perfectly coordinated performance ranges of shut-off impulse wrenches and impulse wrenches without shut-off enable a comprehensive range of applications in industrial production. The further expansion of the Yokota impulse tool range is being worked on with high motivation, whereby the quality of the tools always comes first. This is underlined by the remarkably high customer satisfaction.

The torque data of the impulse wrenches given in this catalogue show the performance potential in a hard tightening case, i.e. $\leq 30^{\circ}$ from head contact under 0.6 MPa flow pressure. The actual performance achieved in a specific tightening situation may deviate from the standard due to the influencing factors described above or insufficient compressed air supply.

Impulse Wrench Commissioning

Before operation, fill a few drops of acid- and resin-free compressed air oil into the air inlet of the tool. Clean the coupling and the hose by briefly blowing them free.

Compressed air hoses are rarely selected too large but very often too small. Make sure that the plug-in sleeves and couplings have the same cross-section as the hoses (internal diameter).

It is important that the working air is clean and dry. We recommend a central oil unit for optimal lubrication of the pneumatic tools. For good lubrication, we advise you to use a maximum of 8 metres of hose between the lubricator and the tool. If you need to use a longer hose, then fit a jet lubricator. This has a range of up to 200 metres.

The flow pressure of the air should be 0.6 MPa when the impulse wrench is running. The correct hose diameter is necessary to achieve the desired performance.

Optimum Flow Pressure

The performance and accuracy of impulse wrenches is only optimal when the air pressure is optimal. Too low operating pressure can result in the tightening time and thus the production time being extended. Too low flow pressure always means loss of performance! Too low operating pressure is mostly caused by:

- Insufficient compressor capacity,
- ► inadequately dimensioned pipe network,
- ▶ major leakage,
- faulty or incorrect compressed air maintenance units,
- Hose or coupling diameters too small.

Compressed Air Quality

Bad compressed air quality (moisture and dirt) lead to premature failure of the tool. Poor compressed air quality can be caused by:

- lack of maintenance unit,
- improper installation or inferior quality of the maintenance unit,
- outdated or poorly maintained maintenance unit,
- ▶ undersized pipes.

Good compressed air quality does not mean a large investment, as the costs are quickly amortised (trouble-free operation and longer service life).





Air Treatment

By installing an SMC **water separator**, 99% of the water is separated from the compressed air in the simplest way. The water separators are light and compact. Connection size 1/8" to 2" - so also very suitable for compressors (1-75 kW). Standard with automatic drain for continuous use. Thanks to a large-mesh special filter element, no filter change is necessary. For optimal functioning of the filter, it should be mounted as far away from the compressor as possible.

SMC **air filters** have a very large air passage and ensure safe, high and uniform air quality through very precise filtration by separating moisture by means of a centrifugal action and filtering out dust particles.

Pressure regulators keep a preset pressure in a compressed air system constant within narrow limits.

Air lubricators are used for uniform lubrication of the machine components. From type 30, the oilers can be refilled under full line pressure. They have a simple setting. Oil is nebulised even with a small amount of air.

Modular combinations consist of filter, regulator and lubricator or filter/regulator combination plus lubricator.

The SMC **refrigeration dryer** removes moisture from the compressed air system and thus extends the service life of all integrated compressed air tools.





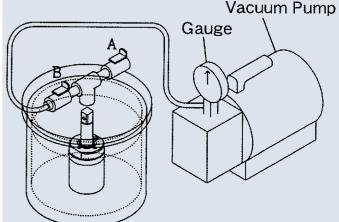






Impulse Wrench Maintenance

Impulse wrenches should be serviced regularly to guarantee a permanently good wrenching result. As the power is transmitted by oil pressure, the oil should be changed at regular intervals. Depending on the application (hard or soft screwdriving) and on the model, the oil can last approx. 120,000 screwdriving operations or 1 year. If one single bolt tightening operation requires more than approx. 25 impulses from the tool, the oil may need to be changed sooner.



Correct filling of the impulse cell is also imperative for trouble-free operation of the nutrunner. Vacuum filling stations ensure filling without air entrapment. In addition to many years of experience, ZEMO has all the necessary assembly/disassembly tools and offers regular maintenance of your impulse wrenches.

Warranty Information

- The manufacturer's warranty covers verifiable material, design or processing defects. Spare parts and repairs at the sales/service partner are free of charge in the event of a warranty claim. Any shipping costs incurred shall be borne by the customer.
- Wear and tear as well as damage due to overloading or improper handling of the impulse wrenches are excluded from the warranty. Be sure to observe the operating instructions enclosed with the impulse tool.
- Production failures and other damage are also excluded from the warranty. Warranty repairs can only be carried out if the unit is received by the sales/service partner or the manufacturer in its original condition with a purchase invoice and, if possible, a precise description of the cause of failure. Warranty claims can only be made to the sales/ service partner who sold the unit.



www.zemo-tools.de



Impulse Tools – Technological Progress




From tightening torque to preload

The functional principle of a bolted connection consists of pressing several parts or components onto each other. In the process, the apthread into a contact pressure (clamping force) that acts on the screwed workpieces.

of rotation via a defined lever (perpendicular acceleration of rotation). force arm times force.

The **preload force** (F) acts axially in the screw shank between the screw head and the screw nut and generates the **clamping force** with which the components to be screwed together are pressed together. From the moment the bolt head or the nut is in contact with the material to be tightened (head contact), the pre-tension is effective. The pre-tensioning force causes a constant and permanent connection of the different workpieces to each other.



Handling errors and ambient influences

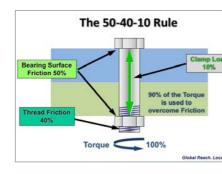
A common mistake when handling impulse wrenches is that the bolt and tool are not at the correct angle to each other. Also, the tool trigplied tightening force (tightening torque) is converted via the screw ger (start button) is often released too early or the trigger is pressed twice. It is not uncommon for one and the same screw connection to be tightened twice.


Torque (Md) is the physical force acting perpendicularly on an axis In addition to leaks in the compressed air system, incorrectly selected air hose diameters and flow pressure capacities that are too small, Torque is measured in Newton metres and is the vector product of common environmental influences include worn socket spanners and/ or extensions.

> When using motorised tools, it is essential to avoid chrome-plated sockets and adapters. These pose a high potential risk of injury.

> In any case, use only precision-fit power sockets, preferably with sleeve drive. The square drive of the power socket should have the same dimension as the square drive of the impulse tool. Adapters and reducers should be avoided if possible.

High attention should also be paid to the good condition of the power sockets used. Worn sockets cause loss of torque on impulse spanners, reducing torque repeatability, cause incorrect tightening position and create additional vibrations with the associated disadvantages and risks (RSI).





Friction loss and joint hardness

Frictional resistances in the fastener thread and at the screw head significantly reduce the conversion of the tightening torque into preload. They essentially depend on the material, the machining and the existing friction surfaces. The frictional forces counteract the torque, i.e. they prevent an applied torque from being fully converted into preload force. Around 90% of the applied torque is lost due to friction losses:

- 50% by head friction - 40% by thread friction

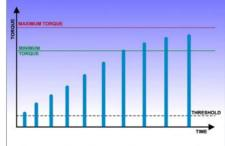
This means that only 10% of the applied torque causes pretensioning force in the fastener connection.

Joint hardness Each fastener, after resting with its head on the workpiece (head contact), can rotate by a certain amount until the final torque is reached. This rotation is measured in angular degrees. If the angle of rotation between the head contact and the final torque is low, it is referred to as a hard screw joint, if it is high, it is referred to as a soft screw joint.

The fastener joint hardness is influenced by the strength of the materials used, the thread pitch, the number of workpieces (e.g. several sheet metal parts) as well as the securing systems used (e.g. washers).

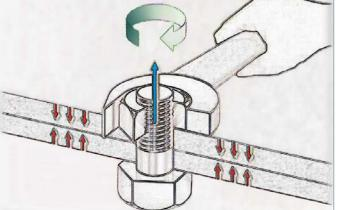








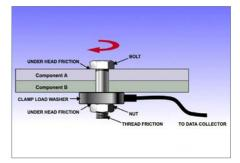






8





Torque monitoring

Direct measurement of the pretensioning force can only be carried out in the laboratory or by ultrasound, which is very timeconsuming and therefore costly. Therefore, in the vast majority of cases, the preload force is determined via the torque (tightening torque). The torque can be measured in the production process with reasonable effort. Detected torque fluctuations allow conclusions to be drawn about:

- Component alterations.
- ▶ Poor assembly tool,
- ► Handling mistakes, etc.

There are three options for checking:

- 1. dynamically at the bolting point during ongoing assembly,
- 2. mobile by means of a measuring wrench at the tightening point after assembly,
- 3. Stationary on the tool during maintenance or repair.





Impulse Tool Technology – modern & innovative



Impulse wrenches in industrial application

Numerous torque wrenches are in use in industry, which are used to "tighten" fastened connections exactly to the required torque. This operation can be saved by using a system impulse tool. The routine checking of fastener connections tightened with system impulse tools is carried out on a random basis with torque measuring wrenches. This is done in the same way when using torque angle wrenches. This procedure of checking fastened joints of hand-held tightening systems has been common and accepted practice in the automotive industry

However, a meaningful relationship between the torque accuracy and strength of a joint can only be established by determining the yield strength of a bolt. Although this is technically possible, it requires a lot of work and is therefore very cost-intensive. Another reason for using the Yokota impulse wrench is therefore the maximum clamping force with minimum risk of loosening.

With bolted connections, the clamping is most important – i.e. the axial tensile stress in the bolt that ensures the cohesion of the parts. The way to achieve the right clamping force is to set the tightening torque according to the characteristic values of the bolt. In practice, it turns out that quite high setting losses occur after tightening. This often considerably red-



uces the tensile stress that is ultimately aimed for. Experience shows, and laboratory tests confirm this, that the setting losses are considerably greater when a fastener is tightened with an angle nutrunner than after using an impulse wrench.

The reason for this is that when using an impulse wrench, the fastener is put into a state of vibration while being tightened. Here, the setting takes place for the most part already during the assembly process. In addition, the use of the angle of rotation with hand-held tools is subject to many uncertainties.

Yokota solves the problem of retightening differently. Retightening takes place through a few additional impulses after the set torque has been reached, the so-called retightening impulses. Between one and fifteen additional impulses can take place. In addition to the vibration during tightening, setting losses during tightening are largely compensated for by these after-pulses. This fulfils an important requirement of the automotive industry.

In addition, there is the possibility of one hundred percent control and documentation. In addition, optical and acoustic warning signals can be integrated separately or together into the system and it is possible to define so-called bolt groups. For example, twelve fasteners can be defined as one group. If one bolt is forgotten when tightening, the system refuses to move on to the next fastener group.



Recommendation

The consideration of the relevant aspects in industrial bolting can now be summarised as follows:

- Only 100% documentation of all bolting operations provides the required safety.
- ► All torque values must be traceable; this is the only way to ensure that every screw has been tightened.

It follows that impulse wrenches should be used by the automotive industry according to the following recommendation:

Bolted joints according to VDI/VDE 2862	Recommended tool class
Category C (customer critical)	Standard impulse wrenches with high torque repeatability
Category B (functionally critical)	Shut-off impulse wrench or Poka Yoke wrench
Category A (safety critical)	Computer controlled system Impulse wrenches

In this way, a sensible and practical relationship between accuracy, tightening time and working conditions for the operator is ensured.

Yokota is committed to continuous technical development, monitoring production processes, improving efficiency and increasing speed and safety - to the benefit and advantage of the industry and its customers.

Go Green

ZEMO www.zemo-tools.de

Yokota supplies innovative systems that are being further developed with ever greater consideration for environmental compatibi-

lity. Already today, all solid components can Models with automatic air be disposed of without any problems, as they shut-off reduce working time are made of recyclable material and thus and thus also compressed air pose no danger to the environment or the consumption. operator.





Battery Shut-Off Impulse Wrench – BIM-T series

I /R re

verse lever



- ► Brushless DC motor
- ► LED status indication
- OK/NG.
- Reverse (left),
- Battery low
- ▶ Run-down speed up to 4500 min⁻¹ - increased productivity
- ► Non-contact trigger with 2 steps
- Minimal setting losses
- Very low vibration
- ► Low noise level
- Accurate torques with tight tolerances
- ► High repeatability
- ► Without reaction torque (non-backlash)
- ► Easy 1-hand operation
- ► Fine adjustment to address hardness of joint (electronically)




BIM-T series

Туре	9		Model	Item No.	Bolt Cap.	Free Speed	Torque Range	L A	H B		ight / w batt	Vibra- tion	Noise Level
	SqD	Hex			Ø	min ⁻¹	N∙m	mm	mm	kg	kg	m/s²	dB(A)
	-	1/4	BIM-15 AT	520460	M6	4 500	7 - 15	227	29	1.16	n.a.	6.3	72
	-	1/4	BIM-25 AT	520464	M6-M8	4 500	14 - 23	237	29	1.18	n.a.	7.7	74
Ð	3/8	-	BIM-15T	520462	M6	4 500	8 - 15	224	29	1.16	n.a.	6.3	72
Pistole	3/8	-	BIM-25 T	520466	M6-M8	4 500	15 - 25	234	29	1.18	n.a.	7.7	74
ā	3/8	-	BIM-35 T	520468	M8	3 500	22 - 35	234	29	1.36	n.a.	8.4	73
	3/8	-	BIM-45 T	520470	M8-M10	3 500	32 - 45	244	29	1.42	n.a.	13.3	77
	1/2	-	BIM-65 T	520472	M10	3 200	45 - 65	240	29	1.90	n.a.	20.3	83



ZEMO Vertriebs GmbH • Ausschläger Weg 41 • 20537 Hamburg • Germany





The Red Rooster BIM-T series battery impulse wrenches with controlled shut-off combine high tightening speed and accurate torque repeatability. There are no reaction forces during the tightening process. The brushless DC motor has a long service life, operates maintenance-free and is highly efficient.

Battery tools are specially designed for use in areas where hoses and/or cables impede the flexibility of action, such as the interior trim of cars, coaches and trains.

The powerful 20 volt lithium-ion battery is inserted horizontally and secured by a sturdy clip lock. If the battery voltage is too low, the tool locks and thus ensures process safety.

The one-hand operated wrench produces low vibration and low noise levels. A diode light makes it easier to find the screw or nut.

The use of reaction-free impulse wrenches in the assembly line can reduce the risk of RSI. As a result, musculoskeletal complaints decrease and operator acceptance increases.





Options, Accs & Spares

- 20V Li-Ion battery 2.5 Ah #BB200D-325 (300-350 bolts) 20V Li-Ion battery 5.0 Ah
- #BB200D-350 (700-750 bolts)
- Charger 18-20V #B84192B incl. EU power cord #E86B-VD
- Back panel cover (ALU) #B10PW15
- Pistol protection cover (s. p. 53)
- Battery protection cover (s. p. 53)
- Setup console for programming of speed, count etc. #B74SC180B
- Tool holder #61022-TH-005

Numerical setting for joint hardness:

- ▶ hard: low (2-3-4)
- ▶ medium: low to middle (4-5-6)
- ▶ soft: high (6-7-8-9)







Battery Impulse Wrench Non Shut-Off – YZ-NP series

Yokota YZ-NP battery impulse wrenches are

powerful, very accurate and most important,

have no kick-back. The very compact design

Tightening bolts M6 up to M10 with torque

levels up to 60 Nm with very high speed and

The combination of adjustment of the relief

valve and speed setting of the motor gives a

great fit-for-purpose adaptation to the speci-

Battery (BPL-1820) and Charger (BC0075MX)

Applying reaction-free Yokota impulse

wrenches at the assembly line reduces the

RSI risk significantly. As a result, the number

of sick notifications caused by musculoske-

letal complaints is noticeably reduced and

acceptance by the operator is significantly

offers great accessibility to the joint.

remarkably low reaction forces.

have to be ordered separately.

✓ Rubber protector (pistol)

Options, Accs & Spares

• Li-lon battery BPL-1820 # 430110

- YZ600 # 0454-0029-00-00 (white)

- YZ800 # 0455-0029-00-00 (blue)

- YZ900 # 0456-0029-00-00 (black)

- YZ950 # 0457-0029-00-00 (green)

• Charger BC0075MX # 430115

• Rubber protection cover (pistol)

Rubber protection cover (battery)

#0446-0029-00-01

✓ Adjusting pin TF

✓ Operating manual

fic bolted joint.

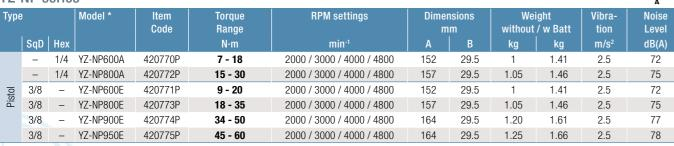
increased.



- ► Power output via Yokota Twin-Blade hydraulic pulse unit, driven by battery powered brushless DC electric motor.
- ► Li-ion battery 18 V / 2.0 Ah: - no memory effect
- Sliding battery
- Capacity control LED
- ▶ 4 rpm settings: 2000/3000/4000/4800 rpm, to be set according application/ ioint conditions.
- ► Error LED indication:
- Overheat error
- Motor/driver error
- Battery low
- Compact design: - no planet gear between motor and impulse unit
- Light weight - Very well balanced
- one-hand operation.
- ► Low vibration, low noise.

YZ-NP series

www.zemo-tools.de



* Model names with suffix .- Z' are delivered without battery Note: For impulse wrenches we recommend our extensive range of sleeve drive power sockets.





Battery EC Impulse Wrench w Shut-Off – YZ-T series



and safety against misconnections.

The robust and very compact design provides good accessibility to the screw connection.

An integrated status LED is visible virtually all around. The YZ-T series provides a rugged. impact-resistant housing. Its pulse cell works without a mechanical shut-off mechanism and is easy to maintain. The optimized design allows extended maintenance intervals. The grip fits well in the hand and the tool is perfectly balanced.

Intelligent shut-off

rances

powered brushless DC electric motor. ► Lithium Ion battery 18 V / 2.0 Ah: - without memory effect

Power output via hydraulic Yokota twin-

blade pulse unit, driven by a battery

- horizontal insert with clip securing - charging indicator.
- ▶ 3 speed levels, freely programmable.
- ▶ Feedback via LED:
- OK / NG
- LED visible from almost all around.
- ► Ergonomic design:
- no planet gear between motor and impulse unit
- low weight
- well balanced
- one-handed right / left reversible.
- Very low vibration, low noise level.
- ► Non-contact trigger and L/R reverse switch.
- ► Main Shaft with spring+pin (type E).
- ► Easy maintenance after extended interval
- ► Virtually reaction-free.
- ▶ Parameter input via Laptop or Programming Console (PC-1-YZ-T).
- ► Shipping incl. rubber protector, Li-Ion battery, and TF pin.

V7-T series

1 2-	1 901	163										1-	Α
Туре	;		Model *	ltem Code	Torque Range		RPM min ⁻¹		-	nsions Im	Weight w Batt	Vibra- tion	Noise Level
	SqD	Hex			N∙m	level 1	level 2	level 3	A	B	kg	m/s²	dB(A)
	-	1/4	YZ-T600A	420570	5 - 18	1200-1500	1500-3000	2000-4800	161	29.5	1.4	<2.5	67
	-	1/4	YZ-T800A	420572	10 - 30	1200-1500	1500-3000	2000-4800	161	29.5	1.4	< 2.5	67
Pistol	3/8	-	YZ-T600E	420571	7 - 20	1200-1500	1500-3000	2000-4800	166	29.5	1.5	<2.5	68
Pis	3/8	-	YZ-T800E	420573	15 - 35	1200-1500	1500-3000	2000-4800	166	29.5	1.5	< 2.5	68
	3/8	-	YZ-T900E	420574	30 - 50	1200-1500	1500-3000	2000-4800	173	29.5	1.6	< 2.5	69
	3/8	-	YZ-T950E	420575	40 - 60	1200-1500	1500-3000	2000-4800	173	29.5	1.65	< 2.5	70



Models "A" equipped with 1/4" hexagonal quick change chuck; models "E" provide spring+pin in square drive shaft. Note: For impulse wrenches we recommend our extensive range of sleeve drive nower sockets (n. 38 ff)

ZEMO Vertriebs GmbH • Ausschläger Weg 41 • 20537 Hamburg • Germany

12

rubber protecto hatter

sockets and extensions with sleeve drive - less tolerance, less wear for a permanently constant

Pulse-Check Function: By teaching the tool the impulse cycle as a reference point, the YZ-NP is able to give a warning message for upcoming maintenance needs. Scope of Supply * Mechanical adjustmen ✓ Battery impulse tool YZ-NP

of relief valve on tool

For impulse wrenches we recommend power power output.




The Yokota YZ-T cordless impulse wrench is detecting the amplitude of the tightening force from the motor loaded condition. Based on the programmed values, the YZ-T wrench makes self-shut-off intelligently. As a result, the YZ-T achieves highest torque accuracy

The combination of the adjustment of the pressure relief valve and the speed setting of the motor allows an optimal adaptation to the respective bolt joint to be connected.

Thus the electronically controlled shut-off effects precisely and stable according to the entered parameters for smallest torque tole-











Mechanical adjustmer

of relief valve on tool



Options, Accs & Spares

• Li-Ion battery BPL-1820 # 430110 • Battery charger BC0075G # 430115 Rubber protector (see YZ-NP) • Rubber protector (battery) #0446-0029-00-01




Programming Console

- Program parameters
- Show/review and analyze results
- Display OK / NG









WLAN Battery Impulse Tool with electronic shut-off - YS-e series



In Yokota's EC battery-powered impulse wrench YS-e, a **torque** transducer and a rotation **angle** encoder are integrated directly on the main shaft. This type of tool is the perfect solution for bolt connections that need to be precisely checked, controlled and documented, and where control cables and air hoses would interfere.

The YS-e wrenches communicate wirelessly with the WU-1 control unit, which can be paired with up to four YS-e impulse tools used in parallel. The tightening data can be stored via the RJ45 Ether- • Battery BPL-1820 (18V Li-Ion 2 Ah) net port using TCP/IP communication.

The separate DS-2 display shows the tightening result (torque value) with the no-load angle of rotation, the tightening angle after pressing the push button, the number of remaining tightening operations and the number of pulses. The result evaluation is visualised in colour (IO=green, NIO=red). Connection to the WU-1 control unit via 5-metre cable.

The YS-e impulse wrench, which can be operated with one hand, is also equipped with a diode light that makes it easier to find the bolt or nut. Its powerful 18 volt 2 Ah lithium-ion battery with

capacity indicator is inserted horizontally and secured by a robust clip lock. The YS-e also has a battery capacity level monitor, which ensures process safety.

The use of reaction torque-free impulse wrenches in the assembly line reduces the risk of RSI. As a result, musculoskeletal complaints decrease and operator acceptance increases.

Options, Accs & Spares

- Charger BC2075MX
- Wireless controller WU-1 for up to 4 tools
- Programming console PC-2 incl. cable 5 m
- Display DS-2 incl. cable 5 m
- Verlängerungskabel 5 m
- Rubber protection cover (pistol)
- Rubber protector (battery)



- Measuring head with strain gauge: Torque-controlled, angle of rotation monitored.
- 100% control with regard to incorrect tightening.
- ► High tightening speed, very low settling symptoms.
- Mobile and flexible due to battery operation and radio transmission.
- ► WLAN communication (IEEE802.11n).
- Acoustic and visual signal about tightening status.
- ▶ 1-hand operation and non-kickback.
- Brushless DC motor, adjustable rotation speed.



YS-e series

	0 00											
Тур	e		Model	Item No.	Bolt Capacity	Free Speed	Torque Range	Length A	Spindle Offset	Weight	Vibra- tion	Noise Level
	SqD	Hex			Ø	min ⁻¹	N∙m	mm	mm	kg	m/s²	dB(A)
	-	1/4	YS-e 600 A	430101	M6	1 200 - 4 800	5 - 18	214	32.5	1.75	< 2.5	72
	-	1/4	YS-e 800 A	430103	M6-M8	1 200 - 4 800	10 - 30	219	32.5	1.80	< 2.5	76
Pistol	3/8	-	YS-e600	430100	M6	1 200 - 4 800	7 - 20	214	32.5	1.75	< 2.5	72
Pis	3/8	-	YS-e800	430102	M8	1 200 - 4 800	15 - 35	219	32.5	1.80	< 2.5	76
	3/8	-	YS-e900	430104	M8-M10	1 200 - 4 800	30 - 50	226	32.5	1.90	< 2.5	78
	3/8	-	YS-e950	430105	M10	1 200 - 4 800	40 - 60	226	32.5	1.94	< 2.5	78

Note: For impulse wrenches we strongly recommend our extensive range of Sleeve Drive power sockets (p. 38 ff).



JOKOT

WLAN Battery Impulse Tool with electronic shut-off – YS-e series



Wireless Controller WU-1

- ► Up to 4 tools can be paired
- ▶ Parameter input with programming console PC-2 or computer/laptop
- ► USB: read/save programme
- ► Memory for 10,000 cycles per wrench
- ▶ Tightening results on DS-2 and/or PC-2
- ► 4 display connectors
- ▶ 2 interfaces: Ethernet, RS232
- ► I/O terminal for input/output signals (e.g. PLC)

Display DS-2

- shows:
- Tool.
- Programme, - Torque,
- Status OK / NG,
- Rotation angle,
- Number of pulses,
- Number of bolted joints.

Programming console PC-2

- Programming parameters
- View bolting results
- Display OK / NG





www.zemo-tools.de

Phone: +49 40 303 989 100 • e-Mail: info@zemo-tools.de




🖹 C E 몲 🔣















Unten: Leerlauf Drehwinkel



Unten: Anzahl Impulse











Pneum. Standard Impulse Wrench – RRI series

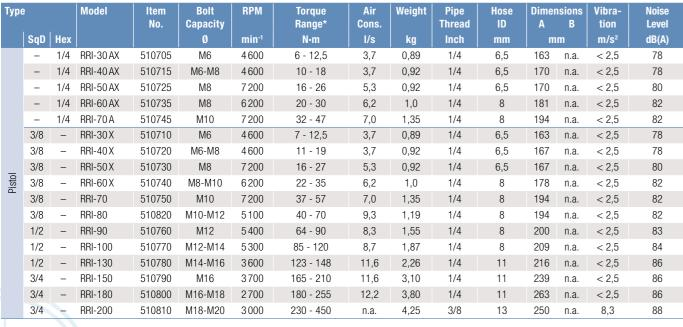


Img.: RRI-150

- ► Hydraulic impulse unit with X-Shape sealing improves repeatability.
- Easy torque adjustment.
- ► Faster power development due to double-chamber air motor with high number of pulses.
- ▶ Reduced workload due to reduced vibration and low noise levels.
- Smooth-running trigger.
- ▶ Reduced air consumption reduced CO₂ emission.

For impulse wrenches we recommend power sockets and extensions with sleeve drive - less tolerance, less wear for a permanently constant power output. In order to achieve maximum productivity, accuracy and durability, it has proven itself to use impulse wrenches up to approx. 80% of their capacity.

Series RRI

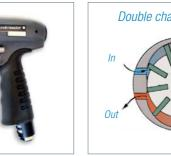


Img.: RRI-30A

* Torque specification is for guidance only, based on manufacturer's tightening tests at 0.6 MPa. Due to different influencing factors, practical values may deviate.



ZEMO Vertriebs GmbH • Ausschläger Weg 41 • 20537 Hamburg • Germany



Red Rooster impulse wrenches are The reduced weight and improved badriven by a double chamber air motor. This motor generates a high number of pulses per second. Thus the torque difficult to access. is reached even faster, the tightening The ergonomically optimized design

times are shortened and at the same facilitates one-handed operation and relieves the operator's wrist. This si-The power output is delivered by a gnificantly reduces the risk of tissue diseases such as RSI or similar.



time the repeatability is increased.

Twin-Drive Roller Blade Pulse Unit.

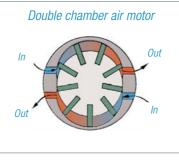
This special designed mechanism red-

uces noise and vibration levels and im-

proves the effectiveness of the pulses.

The cost-effectiveness is increased by

the simplified design of the rotor cylin-



lance of the impulse wrench makes it easier to use even in places that are

Pneum. Standard Impulse Wrench – RRI-S / RRI-R series



Series RRI-S

Туре			Model	ltem No.	Bolt Capacity	RPM	Torque Range*	Air Cons.	Weight	Pipe Thread	Hose ID	Dimer A	nsions B	Vibra- tion	Noise Level
	SqD	Hex			Ø	min ⁻¹	N∙m	l/s	kg	Inch	mm	m	m	m/s²	dB(A)
	-	1/4	RRI-30 SA	510505	M6	4200	6 - 11,5	3,7	0,77	1/4	6,5	219	n.a.	2,7	78
	-	1/4	RRI-40 SA	510515	M6-M8	4200	10 - 17	3,7	0,8	1/4	6,5	224	n.a.	3,1	78
	-	1/4	RRI-50 SA	510525	M8	6800	15 - 25	5,3	0,8	1/4	6,5	224	n.a.	3,4	80
	-	1/4	RRI-60 SA	510235	M8	6000	20 - 30	6,2	0,86	1/4	8	225	n.a.	3,8	80
Straight	-	1/4	RRI-70 SA	510545	M8-M10	5000	28 - 40	6,2	0,97	1/4	8	n.a.	n.a.	n.a.	80
Stra	3/8	-	RRI-30 S	510510	M6	4200	7 - 12,5	3,7	0,8	1/4	6,5	219	n.a.	2,6	78
	3/8	-	RRI-40 S	510520	M6-M8	4200	11 - 19	3,7	0,8	1/4	6,5	221	n.a.	2,9	78
	3/8	-	RRI-50 S	510530	M8	6800	16 - 27	5,3	0,8	1/4	6,5	221	n.a.	3	80
	3/8	-	RRI-60 S	510540	M8-M10	6000	22 - 35	6,2	0,86	1/4	8	231	n.a.	3,4	80
	3/8	-	RRI-70S	510550	M10	5000	31 - 47	6,2	0,97	1/4	8	244	n.a.	3,7	80



Series RRI-R

Туре	;		Model	ltem No.	Bolt Capacity	RPM	Torque Range*	Air Cons.	Weight	Pipe Thread	Hose ID	Dimer A	isions B	Vibra- tion	Noise Level
	SqD	Hex			Ø	min ⁻¹	N∙m	l/s	kg	Inch	mm	m	m	m/s²	dB(A)
	-	1/4	RRI-50 RA	510605	M6-M8	4300	9,5 - 16	4,8	1,2	1/4	6,5	253	n.a.	16,5	80
	-	1/4	RRI-60 RA	510615	M8	4700	15 - 22	6,2	1,3	1/4	8	264	n.a.	17,2	80
	-	1/4	RRI-70 RA	510625	M8	4 500	20 - 29	6,2	1,4	1/4	8	272	n.a.	17,5	80
Angled	3/8	-	RRI-50 R	510610	M6-M8	4 300	10,5 - 17	4,8	1,2	1/4	6,5	253	n.a.	16	80
Ang	3/8	-	RRI-60 R	510620	M8	4700	16 - 24	6,2	1,3	1/4	8	264	n.a.	16,8	80
	3/8	-	RRI-70 R	510630	M8-M10	4 500	22 - 31	6,2	1,4	1/4	8	272	n.a.	17,1	80
	1/2	-	RRI-70 RG	510631	M10	2000	32 - 45	6,2	1,6	1/4	8	281	n.a.	17,4	82
	1/2	-	RRI-70 RH	510632	M10-M12	2200	46 - 60	6,2	1,6	1/4	8	281	n.a.	17,4	82



Torque specification is for guidance only, based on manufacturer's tightening tests at 0.6 MPa Due to different influencing factors, practical values may deviate.

ZE

www.zemo-tools.de

















Pneum. Standard Shut-Off Impulse Wrench – RRI-T series



- ► Hydraulic impulse unit with X-Shape sealing improves repeatability.
- Easy torque adjustment.
- ► Faster power development due to double-chamber air motor with high number of pulses.
- ▶ Reduced workload due to reduced vibration and low noise levels.
- Smooth-running trigger.
- ▶ Reduced air consumption reduced CO₂ emission.

For impulse wrenches we recommend power sockets and extensions with sleeve drive - less tolerance, less wear for a permanently constant power output. In order to achieve maximum productivity, accuracy and durability, it has proven itself to use impulse wrenches up to approx. 80% of their capacity.

Series RRI-T

Тур	e		Model	ltem No.	Bolt Capacity	RPM	Torque Range*	Air Cons.	Weight	Pipe Thread	Hose ID	Dimei A	nsions B	Vibra- tion	Noise Level
	Sqd	Hex			Ø	min ⁻¹	N∙m	l/s	kg	Inch	mm	m	m	m/s²	dB(A)
	-	1/4	RRI-30 AT	510305	M6	4 600	6 - 12,5	3,7	0,89	1/4	6,5	163	n.a.	< 2,5	78
	-	1/4	RRI-40 AT	510315	M6-M8	4 600	10 - 18	3,7	0,92	1/4	6,5	170	n.a.	< 2,5	78
	-	1/4	RRI-50 AT	510325	M8	7 200	16 - 26	5,3	0,92	1/4	6,5	170	n.a.	< 2,5	80
	-	1/4	RRI-60 AT	510335	M8	6200	20 - 30	6,2	1,0	1/4	8	181	n.a.	< 2,5	82
	-	1/4	RRI-70 AT	510345	M10	7 200	32 - 47	7,0	1,35	1/4	8	194	n.a.	< 2,5	82
	3/8	-	RRI-30 T	510310	M6	4 600	7 - 12,5	3,7	0,89	1/4	6,5	163	n.a.	< 2,5	78
	3/8	-	RRI-40 T	510320	M6-M8	4600	11 - 19	3,7	0,92	1/4	6,5	167	n.a.	< 2,5	78
_	3/8	-	RRI-50 T	510330	M8	7 200	16 - 27	5,3	0,92	1/4	6,5	167	n.a.	< 2,5	80
Pistol	3/8	-	RRI-60 T	510340	M8-M10	6200	22 - 35	6,2	1,0	1/4	8	178	n.a.	< 2,5	82
ц.	3/8	-	RRI-70 T	510350	M10	7 200	37 - 57	7,0	1,35	1/4	8	194	n.a.	< 2,5	82
	3/8	-	RRI-80 T	510420	M10-M12	5100	40 - 68	9,3	1,21	1/4	8	194	n.a.	< 2,5	82
	1/2	-	RRI-90 T	510360	M12	5 400	64 - 90	8,3	1,55	1/4	8	200	n.a.	< 2,5	83
	1/2	-	RRI-100 T	510370	M12-M14	5 300	85 - 120	8,7	1,87	1/4	8	209	n.a.	< 2,5	84
	1/2	-	RRI-130 T	510380	M14-M16	3600	123 - 148	11,6	2,26	1/4	11	216	n.a.	< 2,5	86
	3/4	-	RRI-150 T	510390	M16	3700	165 - 210	11,6	3,10	1/4	11	239	n.a.	< 2,5	86
	3/4	-	RRI-180 T	510400	M16-M18	2700	180 - 255	12,2	3,80	1/4	11	263	n.a.	< 2,5	86
	3/4	\mathbf{F}	RRI-200 T	510410	M18-M20	3 000	230 - 450	n.a.	4,25	3/8	13	250	n.a.	8,3	88

* Torque specification is for guidance only, based on manufacturer's tightening tests at 0.6 MPa. Due to different influencing factors, practical values may deviate.



ZEMO Vertriebs GmbH • Ausschläger Weg 41 • 20537 Hamburg • Germany

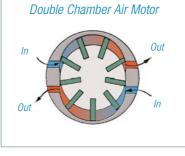


driven by a double chamber air motor. This motor generates a high number easier to use even in places that are of pulses per second. Thus the torque difficult to access. is reached even faster, the tightening times are shortened and at the same facilitates one-handed operation and time the repeatability is increased.

Img.: RRI-30AT

Twin-Drive Roller Blade Pulse Unit. diseases such as RSI or similar. This special designed mechanism reduces noise and vibration levels and improves the effectiveness of the pulses. The cost-effectiveness is increased by the simplified design of the rotor cylinder and the front plate.





Red Rooster impulse wrenches are The reduced weight and improved balance of the impulse wrench makes it

The ergonomically optimized design relieves the operator's wrist. This si-The power output is delivered by a gnificantly reduces the risk of tissue

RED ROOSTER

Pneum. Standard Shut-Off Impulse Wrench - RRI-ST / RRI-RT series



Series RRI-ST

Туре	;		Model	ltem No.	Bolt Capacity	RPM	Torque Range*	Air Cons.	Weight	Pipe Thread	Hose ID	Dimer A	isions B	Vibra- tion	Noise Level
	Sqd	Hex			Ø	min ⁻¹	N∙m	l/s	kg	Inch	mm	m	m	m/s²	dB(A)
	-	1/4	RRI-30 STA	510105	M6	4200	6 - 11,5	3,7	0,77	1/4	6,5	219	n.a.	2,7	78
	-	1/4	RRI-40 STA	510115	M6-M8	4200	10 - 17	3,7	0,8	1/4	6,5	224	n.a.	3,1	78
	-	1/4	RRI-50 STA	510125	M8	6800	15 - 25	5,3	0,8	1/4	6,5	224	n.a.	3,4	80
	-	1/4	RRI-60 STA	510135	M8	6000	20 - 30	6,2	0,86	1/4	8	225	n.a.	3,8	80
Ħ	-	1/4	RRI-70 STA	510145	M8-M10	5000	28 - 40	6,2	0,97	1/4	8	n.a.	n.a.	n.a.	80
Straight	3/8	-	RRI-30 ST	510110	M6	4200	7 - 12,5	3,7	0,8	1/4	6,5	219	n.a.	2,6	78
St	3/8	-	RRI-40 ST	510120	M6-M8	4200	11 - 19	3,7	0,8	1/4	6,5	221	n.a.	2,9	78
	3/8	-	RRI-50 ST	510130	M8	6800	16 - 27	5,3	0,8	1/4	6,5	221	n.a.	3	80
	3/8	-	RRI-60 ST	510140	M8-M10	6000	22 - 35	6,2	0,86	1/4	8	231	n.a.	3,4	80
	3/8	-	RRI-70 ST	510150	M10	5000	31 - 47	6,2	0,97	1/4	8	244	n.a.	3,7	80
	3/8	-	RRI-80 ST	510160	M10-M12	6100	40 - 68	n.a.	1,15	1/4	8	248	n.a.	4	82



Series RRI-RT

Туре	•		Model	ltem No.	Bolt Capacity	RPM	Torque Range*	Air Cons.	Weight	Pipe Thread	Hose ID	Dimer A	nsions B	Vibra- tion	Noise Level
	Sqd	Hex			Ø	min ⁻¹	N∙m	l/s	kg	Inch	mm	m	m	m/s²	dB(A)
	-	1/4	RRI-50 RTA	510205	M6-M8	4300	9,5 - 16	4,8	1,2	1/4	6,5	253	n.a.	16,5	80
	-	1/4	RRI-60 RTA	510215	M8	4700	15 - 22	6,2	1,3	1/4	8	264	n.a.	17,2	80
	-	1/4	RRI-70 RTA	510225	M8	4 500	20 - 29	6,2	1,4	1/4	8	272	n.a.	17,5	80
Ð	3/8	-	RRI-50 RT	510210	M6-M8	4300	10,5 - 17	4,8	1,2	1/4	6,5	253	n.a.	16	80
Angled	3/8	-	RRI-60 RT	510220	M8	4700	16 - 24	6,2	1,3	1/4	8	264	n.a.	16,8	80
A	3/8	-	RRI-70 RT	510230	M8-M10	4 500	22 - 31	6,2	1,4	1/4	8	272	n.a.	17,1	80
	1/2	-	RRI-70 RGT	510231	M10	2000	32 - 45	6,2	1,6	1/4	8	281	n.a.	17,4	82
	1/2	-	RRI-70 RHT	510232	M10-M12	2200	46 - 60	6,2	1,6	1/4	8	281	n.a.	17,4	82
	1/2	-	RRI-80 RHT	510242	M12	2800	50 - 70	n.a.	1,7	1/4	8	281	n.a.	19	82



* Torque specification is for guidance only, based on manufacturer's tightening tests at 0.6 MPa. Due to different influencing factors, practical values may deviate.

www.zemo-tools.de















OROTA

Pneum. Hi-Tec Impulse Wrench – YX series





Yokota impulse wrenches are widely used for tightening jobs in the assembly industry, where accurate torgue tolerances are necessary. Impulse tools are light, powerful, small and very importantly, have no kick-back, in common with a high repeatability as well as low noise and vibration level. Evaluation of tightening processes in car assembly shows that tightening joints uses 10% of the total assembly time. Working with faster tools therefore can speed up assembly lines substantially.

The 3/8 and 1/2 inch output square edge are equipped with a spring pin. This allows sockets to be changed in no time at all.

An air maintenance unit should be installed upstream to keep wear and maintenance reauirements low.

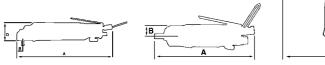
The use of reaction torque-free Yokota impulse wrenches on the assembly line significantly reduces the risk of illnesses such as RSI. As a result, sick leave due to musculoskeletal complaints decreases noticeably and operator acceptance increases significantly.



- ▶ Reliable double blade impulse mechanism (Yokota Twin-Blade).
- Free of reaction momentum.
- Efficient bolt tightening due to 2-step starter/trigger.



For impulse wrenches we recommend power sockets and extensions with sleeve drive - less tolerance, less wear for a permanently constant power output. In order to achieve maximum productivity, accuracy and durability, it has proven itself to use impulse wrenches up to approx. 80% of their capacity.



Img.: YX-4500

Туре	9		Model	ltem No.	Bolt Capacity	RPM	Torque Range*	Air Cons.	Dimei A	nsions B	Weight	Pipe Thread	Hose ID	Vibra- tion	Noise Level
	SqD	Hex			Ø	min ⁻¹	N∙m	l/s	m	m	kg	Zoll	mm	m/s ²	dB(A)
	-	1/4	YX-180 SA	410180	M4-M6	11000	20 - 24	4.2	220	23	1.00	1/4	9.5	<2.5	83
	-	1/4	YX-280 SA	410001	M6-M8	10500	23 - 29	5.0	232	23	1.06	1/4	9.5	<2.5	83
	-	1/4	YX-380 SA	410191	M8	9000	29 - 34	5.0	232	25.5	1.25	1/4	9.5	<2.5	81
Ħ	-	1/4	YX-500 SA	410104	M8-M10	7500	31 - 40	5.0	241	25.5	1.35	1/4	9.5	2.9	81
Straight	3/8	-	YX-180 SE	410181	M4-M6	11000	24 - 28	4.2	220	23	1.00	1/4	9.5	3.0	83
St	3/8	-	YX-280 SE	410003	M6-M8	10500	24 - 33	5.0	232	23	1.07	1/4	9.5	4.1	83
	3/8	-	YX-380 SE	410192	M8	9000	32 - 38	5.0	232	25.5	1.25	1/4	9.5	2.9	81
	3/8	-	YX-500 SE	410101	M8-M10	7500	38 - 46	5.0	241	25.5	1.35	1/4	9.5	3.0	81
	3/8	-	YX-700 SE	410111	M8-M10	5000	39 - 58	5.8	262	26.5	1.75	1/4	9.5	3.9	82
q	3/8	-	YX-280 C	410006	M4-M6	10000	20 - 24	5.0	257	16	1.33	1/4	6.5	n.a.	86
Angled	3/8	-	YX-500 C	410105	M6-M8	7500	30 - 36	5.0	266	18	1.66	1/4	9.5	n.a.	80
A	3/8	-	YX-700 C	410115	M8-M10	5000	30 - 40	5.8	289	18	2.03	1/4	9.5	n.a.	82
_	3/8	-	YX-180 E	410183	M4-M6	10500	19 - 31	4.2	169	23	1.00	1/4	6.5	3.0	72
Pistol	3/4	-	YX-3000	410150	M16-M18	4700	200 - 304	10.0	246	40	5.28	1/4	12.7	3.9	80
ц.	3/4	-	YX-4500	410160	M18-M20	3400	392 - 490	11.6	300	65	10.4	3/8	12.7	3.9	87

* Torque specification is for guidance only, based on manufacturer's tightening tests at 0.6 MPa. Due to different influencing factors, practical values may deviate.





JOKO73

Pneum. Hi-Tec Impulse Wrench – Y series





The Yokota Y series impulse wrenches with double chamber air motor achieve the required torque very quickly. The tools have a high number of impulses per second, and therefore very accurate torques can be realised, resulting in increased production speed.

Yokota impulse wrenches are widely used for tightening jobs in the assembly industry, where accurate torque tolerances are necessary. Impulse tools are light, powerful, small and very importantly, have no kick-back. Evaluation of tightening processes in car assembly shows that tightening joints uses 10% of the total assembly time. Working with faster tools therefore can speed up assembly lines substantially. The use of reaction torque-free Yokota impulse wrenches on the assembly line significantly reduces the risk of illnesses such as RSI. As a result, sick leave due to musculoskeletal complaints decreases noticeably and operator acceptance increases significantly.

In order to successfully combine all the advantages of impulse wrenches, it is very important that the right impulse wrench is used for each bolted joint. Every bolted joint is different. We will be happy to advise you on the selection of the right nutrunner for your specific bolted joint.

Series Y

Туре	•		Model	ltem No.	Bolt Capacity	RPM	Torque Range*	Air Cons.	Dimer A	isions B	Weight	Pipe Thread	Hose ID	Vibra- tion	Noise Level
	SqD	Hex			Ø	min ⁻¹	N∙m	l/s	m	m	kg	Zoll	mm	m/s ²	dB(A)
လ	-	1/4	Y-40 SA	420028	M5-M6	8000	7 - 10	5.0	229	17	0.84	1/4	6.35	<2.5	80
	-	1/4	Y-41 A	420031	M5-M6	9000	7.5 - 11	5.8	141	17	0.78	1/4	6.35	<2.5	72
to	-	1/4	Y-46 A	420033	M6	8000	17 - 24	5.8	157	19	0.82	1/4	6.35	<2.5	79
Pistol	3/8	-	Y-46 E	420035	M6	8000	20 - 29	5.8	157	19	0.81	1/4	6.35	<2.5	79
	3/4	-	Y-140	430210	M16	3200	160 - 270	13.7	226	36	3.1	1/4	12.7	7.7	82

power sockets and extensions with

sleeve drive – less tolerance, less wear

for a permanently constant power output.

In order to achieve maximum producti-

vity, accuracy and durability, it has pro-

ven itself to use impulse wrenches up to

approx. 80% of their capacity.



Torque specification is for guidance only, based on manufacturer's tightening tests at 0.6 MPa. Due to different influencing factors, practical values may deviate.

ZEMO Vertriebs GmbH • Ausschläger Weg 41 • 20537 Hamburg • Germany

www.zemo-tools.de

Series YX





- ▶ Reliable power performance through Yokota's patented Twin Blade pulse mechanism.
- ▶ Reduced workload due to reduced vibration and noise levels
- ► Efficient bolt tightening by means of 2-step starter/ trigger.

<u>†</u> B	
IB	
- A	+I







Pneum. Hi-Tec Impulse Wrench – YLA series



- ► Significantly reduced weight and increased service life due to design improvements and new materials.
- ▶ Longer maintenance intervals due to 2-sided ball bearing pulse cell with improved heat dissipation.
- Faster power development due to double-chamber air motor with high pulse number.
- ► Reduced workload due to reduced vibration and noise levels.
- Smooth-running trigger.
- ► Lightweight tool with ergonomic 1-hand operation.

For impulse wrenches we recommend power sockets and extensions with sleeve drive - less tolerance, less wear for a permanently constant power output. In order to achieve maximum productivity, accuracy and durability, it has proven itself to use impulse wrenches up to approx. 80% of their capacity.

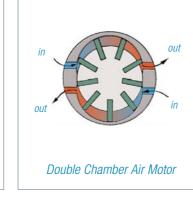
Series YLa

Тур	6		Model	ltem No.	Bolt Capacity	RPM	Torque Range*	Air Cons.	Dimei A	nsions B	Weight	Pipe Thread	Hose ID	Vibra- tion	Noise Level
	SqD	Hex			Ø	min ⁻¹	N∙m	l/s	m	m	kg	Zoll	mm	m/s²	dB(A)
	-	1/4	YLa-60 A	420006	M6	4000	11 - 20	5.0	130	21.5	0.78	1/4	6.35	1.4	71
	-	1/4	YLa-70 A	420010	M6-M8	7000	20 - 28	5.5	131	21.5	0.79	1/4	6.35	1.4	74
	-	1/4	YLa-80 A	420013	M8	7000	24 - 35	5.8	138	21.5	0.81	1/4	6.35	1.2	75
	3/8	-	YLa-60 E	420008	M6	4000	13 - 22	5.0	130	21.5	0.78	1/4	6.35	1.4	71
Pistol	3/8	-	YLa-70 E	420012	M6-M8	7000	24 - 35	5.5	131	21.5	0.79	1/4	6.35	1.4	74
Pis	3/8	-	YLa-80 E	420014	M8	7000	32 - 50	5.8	138	21.5	0.81	1/4	6.35	1.2	75
	3/8	-	YLa-90 E	420016	M8-M10	6500	47 - 65	6.8	148	23	0.95	1/4	9.5	1.2	78
	1/2	-	YLa-110E	420018	M10-M12	5500	60 - 95	8.8	164	26.5	1.33	1/4	9.5	1.8	81
	1/2	-	YLa-120 E	420019	M12	6600	90 - 130	9.3	172	29	1.7	1/4	9.5	2.2	81
	1/2	-	YLa-140 E	420020	M14	5400	125 - 160	14.3	185	33	2.2	1/4	9.5	4.7	83

* Torque specification is for guidance only, based on manufacturer's tightening tests at 0.6 MPa. Due to different influencing factors, practical values may deviate.

ZEMO Vertriebs GmbH • Ausschläger Weg 41 • 20537 Hamburg • Germany





Yokota impulse wrenches of the latest series YLa are driven by a doublechamber air motor. This generates a a result, the torque is reached even faster, the screwdriving times are shortened, and at the same time the repeat accuracy is increased.

A special coating of the cylinder wall as well as heat-treated rotor lamellas allow operation with oil-free air. This makes malfunctions caused by poorly filled air oilers a thing of the past. In addition, the maintenance effort on the air line is reduced.

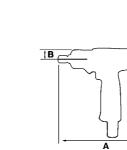
The 3/8 and 1/2 inch output square operator acceptance increases signiedge are equipped with a spring pin. This allows sockets to be changed in no time at all.

Power is delivered by the proven twinblade hydraulic impulse unit. This unique Yokota mechanism reduces high number of pulses per second. As noise and vibration levels and produces a high pulse frequency.

> The reduced weight and improved balance of the screwdriver make it easier to use even in hard-to-reach places.

The ergonomically optimised design facilitates one-handed operation and relieves the worker's wrist. This significantly reduces the risk of tissue disorders such as RSI. As a result, sick leave due to musculoskeletal complaints is noticeably reduced and ficantly.





JOKOTƏ Pneum. Hi-Tec Shut-Off Impulse Wrench – YLTX series



Img.: YLT-60A Yokota, renowned Japanese manufacturer of industrial quality air tools. presents this completely newly developed series of lightweight impulse wrenches with automatic shut-off. The YLT series differs from other impulse wrenches through patented technical innovations.

The high efficiency and precision of Significantly reduced weight and increased service life the motor is reflected in both low air due to design improvements and new materials. consumption and high repeatability of ► Longer maintenance intervals due to 2-sided ball beathe torque achieved. A single adjustring pulse cell with improved heat dissipation. ment screw for torque and shut-off allows easier, more accurate and more reliable adjustment.

- ► More precise setting of the desired torque and faster power development due to double-chamber air motor with high pulse number.
- ► Improved working environment due to low vibration and noise levels.
- Ergonomic 1-hand operation due to optimised design.

For impulse wrenches we recommend power sockets and extensions with sleeve drive – less tolerance, less wear for a permanently constant power output. In order to achieve maximum productivity, accuracy and durability, it has proven itself to use impulse wrenches up to approx. 80% of their capacity.

Series VI TX

001															A
Туре	9		Model	ltem No.	Bolt Capacity	RPM	Torque Range*	Air Cons.	Dimer A	nsions B	Weight	Pipe Thread	Hose ID	Vibra- tion	Noise Level
	SqD	Hex			Ø	min ⁻¹	N∙m	l/s	m	m	kg	Zoll	mm	m/s²	dB(A)
	-	1/4	YLTX-50 A	430530	M5	4300	4.5 - 8	4.2	164	22.5	0.95	1/4	6.35	1.1	70
	-	1/4	YLTX-60 A	430540	M6	5300	6 - 13	5.5	164	22.5	0.95	1/4	6.35	1.4	72
	-	1/4	YLTX-70 A	430560	M6-M8	6800	13 - 28	6.0	177	23	1.01	1/4	6.35	1.8	74
	3/8	-	YLTX-50 E	430535	M5	4300	4.5 - 8	4.2	164	22.5	0.95	1/4	6.35	1.1	70
_	3/8	-	YLTX-60 E	430550	M6	5300	7 - 16	5.5	164	22.5	0.95	1/4	6.35	1.4	72
Pistol	3/8	-	YLTX-70 E	430570	M6-M8	6800	15 - 32	6.0	177	23	1.01	1/4	6.35	1.8	74
ш.	3/8	-	YLTX-80 E	430580	M8-M10	6800	30 - 55	7.3	187	24.5	1.12	1/4	9.5	1.9	78
	1/2	-	YLTX-110E	430590	M10-M12	5800	50 - 85	8.3	194	28.5	1.51	1/4	9.5	1.8	81
	1/2	-	YLTX-120 E	430600	M12	5400	70 - 115	8.6	201	31	1.79	1/4	9.5	2.2	83
	1/2	-	YLTX-140 E	430610	M14	5200	110 - 150	11.8	214	32.5	2.08	1/4	9.5	5.2	85
	3/4	-	YLTX-150	430620	M16	4400	140 - 210	11.7	237	38.5	2.96	1/4	9.5	6.2	86



Torque specification is for guidance only, based on manufacturer's tightening tests at 0.6 MPa Due to different influencing factors, practical values may deviate.

Phone: +49 40 303 989 100 • e-Mail: info@zemo-tools.de

22


ZEMO

www.zemo-tools.de





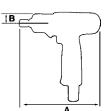




The desired torque is achieved guickly thanks to the double-chamber air motor. A hard tightening operation takes only 1-2 seconds. And no torque reactions get into the operator's wrist.

The use of reaction torque-free Yokota impulse wrenches on the assembly line significantly reduces the risk of tissue disorders such as RSI. As a result, sick leave due to musculoskeletal complaints decreases noticeably and operator acceptance increases significantly.











Poka Yoke Tightening System – Tool Controller YTC

Specifications YTC-3

for 0 - 0.99 MPa.

▶ 8 signal inputs.

VA).

► Air pressure sensor with

► 4 volt-free relay outputs

 \leq DC 48 W. AC 220

► 1 Solenoid valve output

▶ Mains voltage: AC 100-

240 V, 50/60 Hz.

▶ Power consumption:

ca. 71 × 152 × 175 mm

 \leq 10 W.

Dimensions:

(Front panel

▶ Weight: 1.8 kg.

Connection for electronic cable up to 20 m with pressure hose adapter.

 71×178 mm).

(DC 24 V, 2 W).

(opening/closing values:

analogue output 1 - 5 V



Img.: YTC-3

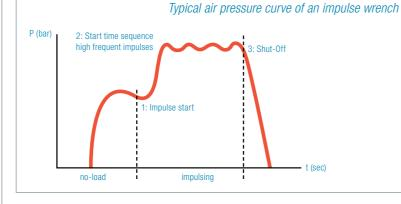
System Features

- ► Group monitoring and manual or automatic group change.
- Controlled shut-off.
- ► Visual/audible signalling of "iO" / "NiO".
- Detection of double tightening.
- ► Crossed-thread detection
- Detection of premature release of the start button.
- Oil wear detection.
- ► Can be linked to the production line (DC 24 V).
- ► Self-learning function for programming.

Controller YTC-3A

ZEMÓ

www.zemo-tools.de



Electronically controlled shut-off

The Poka Yoke concept with error source inspection is mainly used in production lines. Poka Yoke aims to detect and avoid faulty actions, such as forgotten or double tightening or premature release of the start button.

The monitoring of the impulse wrench is based on measurement of the different air pressure at the inlet side of the air motor when idling and tightening. The control unit registers when the screw comes to head contact (graphic above, point 2). When the predefined torque is reached in the horizontal area of the curve, the control unit switches off (point 3). Hard or soft screw connections can be adjusted by setting the timer.

At the same time, the system monitors premature release of the start button. This prevents the torque from falling below the predefined value. Any double tightening is detected and signalled acoustically and visually by the control unit.

Optimal clamping force

Conventional shut-off wrenches already interrupt the flow of force in the rising part of the torque curve (2). The YTC-3 control unit achieves optimum clamping force by controlled shut-off in the horizontal part of the progression curve. It creates "sensitive" bolted joints and minimises the risk of loose connections. The system is more accurate than mechanical shut-off wrenches and standard impulse tools. The torque is adjusted at the impulse mechanism. Combined with the monitoring parameters of the YTC-3 controller, the system achieves reliable shut-off.

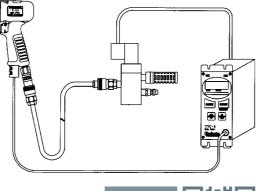
Connector Connector for

extension cable





ണി





JOKO73

Poka Yoke Impulse Wrench – Y-JQ / YLa-JQ series



► Higher tightening speed due to double-

Power output through patented Yokota

Twin-Blade impulse mechanism.

Improved repeatability due to higher

Prepared for air pressure monitoring.

chamber air motor.

number of pulses.

▶ One-hand operation.

► Free of reaction torque.



Img.: Y-90E-JQ

These Yokota impulse wrenches are driven by a double-chamber air motor. This means that the set torgue is reached very guickly. The wrenches generate a high number of pulses per second and therefore provide high accuracy with a shorter production cycle time. The JQ types are specially equipped with a pressure monitoring tube for connection to the YTC-3 controller.

The power is delivered by the proven twinblade hydraulic impulse unit. This patented Yokota mechanism reduces noise and vibration levels and generates a high pulse frequency.

Series Y-JQ

Туре			Model	ltem No.	Bolt Capacity	RPM	Torque Range*	Air Cons.	Dimen A	sions B	Weight	Pipe Thread	Hose ID	Vibra- tion	Noise Level
	SqD	Hex			Ø	min ⁻¹	N∙m	l/s	m	m	kg	Zoll	mm	m/s²	dB(A)
	-	1/4	Y-41 A-JQ	430310	M4-M6	9300	6 - 12	5.0	141	17	0.73	1/4	6.5	2.1	72
_	-	1/4	Y-46 A-JQ	430321	M5-M6	8000	16 - 26	5.8	158	18	0.87	1/4	6.5	1.0	80
Pistol	3/8	-	Y-46 E-JQ	430320	M5-M6	8000	16 - 30	5.8	158	18	0.87	1/4	9.5	1.0	80
ш.	1/2	-	Y-90 E-JQ	430360	M10-M12	5000	78 - 116	8.3	177	30	1.85	1/4	9.5	1.5	72
	3/4	-	Y-140-JQ	430390	M16	3 300	160 - 270	13.1	226	36	3.20	1/4	12.7	3.3	82

Series YLa-JQ

Туре	9		Model	ltem No.	Bolt Capacity	RPM	Torque Range*	Air Cons.	Dimen A	isions B	Weight	Pipe Thread	Hose ID	Vibra- tion	Noise Level
	SqD	Hex			Ø	min ⁻¹	N∙m	l/s	m	m	kg	Zoll	mm	m/s²	dB(A)
	-	1/4	YLa 60 A-JQ	430405	M6	4000	11 - 20	5.0	130	22	0.78	1/4	6.35	1.4	71
	-	1/4	YLa70A-JQ	430420	M6-M8	7 0 0 0	20 - 28	5.5	132	22	0.80	1/4	6.35	1.4	74
	-	1/4	YLa 80 A-JQ	430440	M8	7 0 00	24 - 35	5.8	139	22	0.90	1/4	6.35	1.2	75
	3/8	-	YLa 60 E-JQ	430400	M6	4000	13 - 22	5.0	130	22	0.78	1/4	6.35	1.4	71
Pistol	3/8	-	YLa 70 E-JQ	430410	M6-M8	7 0 00	20 - 35	5.5	132	22	0.80	1/4	6.35	1.4	74
Pis	3/8	-	YLa 80 E-JQ	430430	M8	7 0 0 0	33 - 50	5.8	139	22	0.90	1/4	6.35	1.2	75
	3/8	-	YLa 90 E-JQ	430450	M8-M10	6500	47 - 70	6.7	148	24	1.00	1/4	9.5	1.2	78
	1/2	-	YLa110E-JQ	430460	M10-M12	6000	65 - 105	9.6	164	26	1.40	1/4	9.5	1.8	81
	1/2	-	YLa 120 E-JQ	430470	M12	6600	80 - 130	10	172	28	1.80	1/4	9.5	2.2	82
	1/2	-	YLa140E-JQ	430480	M14	6000	100 - 160	13	190	30	2.20	1/4	9.5	2.4	84



Torque specification is for guidance only, based on manufacturer's tightening tests at 0.6 MPa Due to different influencing factors, practical values may deviate.

ZEMO Vertriebs GmbH • Ausschläger Weg 41 • 20537 Hamburg • Germany

24

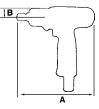






The use of reaction torque-free Yokota impulse wrenches on the assembly line thus significantly reduces the risk of tissue disorders such as RSI or similar.

For impulse tools we recommend power sockets and extensions with sleeve drive - for less play, less wear and a permanently constant power output (see p. 40 ff).

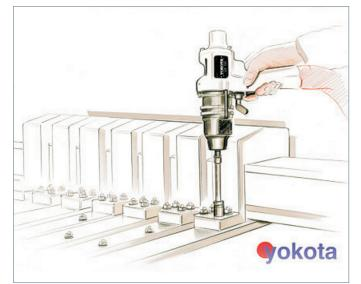






9

EC Tightening System with Documentation – YETC sample protocols



Sample protocol with Yokota controller YETC

a) with group monitoring switched on

Example		orque Limi orque Limi		
Group Name	Group No. / Remaining Number	Torque Value N∙m	Pulse No.	Judgemen
а	1 - 4	36,1	24	OK
а	1 - 3	37,1	23	OK
а	1 - 2	37,1	23	OK
а	1 - 1	37,0	22	OK
а	2 - 4	36,5	24	OK
а	2 - 3	29,2		UNDER
а	2 - 3	20,6		UNDER
а	2 - 3	31,7		UNDER
а	2 - 3	37,8	27	OK
а	2 - 2	36,2	23	OK
а	2 - 1	36,6	24	OK
а	3 - 4	42,6		OVER
а	3 - 4	37,3	27	OK
а	3 - 3	36,5	25	OK
а	3 - 2	37,1	26	OK
а	3 - 1	38,8	23	OK

NOTE: For the 4-channel type, the tool no. would be placed before the group name, for example:

Ia	- 4	36,1	25	UK



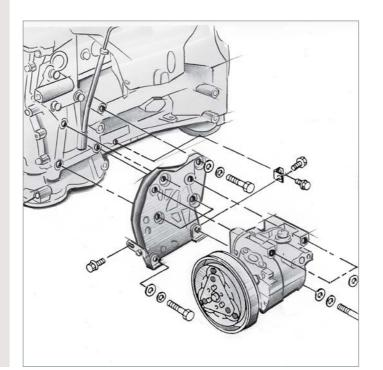


The first example illustrates logging when group monitoring is switched on: The system counts down the individual OK screw connections within the group and only jumps to the next group after the group OK.

It can be seen that group 1 was bolted completely OK without complaint.

In group 2 on the second bolted joint, the target torque was only reached in the fourth attempt - and then evaluated as OK. Only after all bolted joints of this group have been evaluated as OK does the system release this group and jump to the next group.

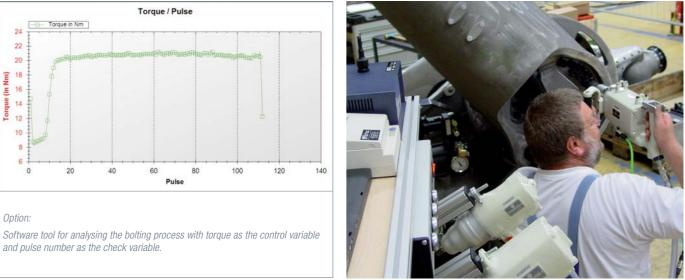
In group 3 on the first tightening, the target torque was initially exceeded (OVER). The second tightening was judged OK.





JOKO73

EC Tightening System with Documentation – YETC sample protocols



Sample protocol with Yokota controller YETC

b) with group monitoring switched off

Example	for:	 •	t: 40 N∙m t: 35 N∙m	
Group Name	Bolt Number	Torque Value N∙m	Pulse No.	Judgement
а	1	36,1	26	OK
а	2	37,1	29	OK
а	3	37,1	27	ОК
а	4	37,0	26	ОК
а	5	36,5	28	ОК
а	6	29,2		UNDER
а	6	10,6		UNDER
а	6	31,7		UNDER
а	6	37,8	24	OK
а	7	36,2	26	OK
а	8	36,6	27	OK
а	9	42,6		OVER
а	9	37,3	25	ОК
а	10	36,5	28	OK







The second example illustrates the logging when group monitoring is switched off: The system counts up the individual screw connections and only jumps to the next screw after iO has been completed. It can be seen that bolt 1 to 5 were tightened OK without complaint. On bolt 6, the target torque was not reached three times (UNDER) and was only reached on the fourth attempt - and then judged to be OK. On bolt 9, the target torque was initially exceeded (OVER). The second tightening was judged OK.



www.zemo-tools.de





EC Tightening System with Torque Control – YETC-EA



System wrench controller YETC-EA

According to the German VDI guideline 2862 for the use of bolting systems in the automotive industry, bolted joints are divided into clear categories. The quideline is also a quide for the selection and use of suitable tightening tools or bolting systems.

The Yokota EC tightening system consists of the YETC controller, the TKa. YED or YEX impulse wrench, a solenoid valve for compressed air control and other optional system components.

In order to be able to statistically evaluate and document safety-relevant bolted joints of category A and, of course, to tighten them with the correct pretensioning force. Yokota has equipped the impulse wrenches with an integrated measuring transducer. In connection with the YETC device, the torque can be controlled, monitored and, of course, protocolled. The number of pulses, which is also monitored, serves as a control variable. The exact parameterisation for individual tightening situations (soft - hard) is possible.

The Yokota controller YETC has been specially designed to meet the requirements of a process-safe system. All bolted joints are measured, evaluated,

www.zemo-tools.de

counted and stored in the control unit and/or workplace computer.

The YETC offers comprehensive programming options for individual adjustment to the bolting parameters. The improved electronics allow even more accurate and faster torque calculations. The programmable monitoring of bolt groups allows changing from group to group without operating the control device. Control by external signals is also possible, e.g. by socket change box.

Thus, the Yokota controller YETC fully supports the integration into a Poka-Yoke system: accept zero faults, produce zero faults, pass on zero faults.

Networkable

The YETC is available in various equipment versions. Several input/output relays also enable a variety of additional uses, such as integration into the production line, signal lights, etc. Thus, the modular and expandable system can be individually configured and installed as required. Optionally, the control unit is also available in a network-compatible version (LAN version).

offnen	1	sp	eichern	YETC-200	ħρ	AlleLesen	Alles	Schr		
set X se	Y set Z	set V	set W							
		1	Nim	Lesen	SHEX		Schr set	J Nor Tool		
	Koettiz X1	MaddD X2	ZeMD X3	MnMD X4	Schwell X5	NBL Imp	Komp Nr. X7	Startlers X8	Zyld Fiehl X9	
Koeffiz Schr1 X11	-	F	F	F	F	Grp a	F	F	F	
	-	F	F	F	F	Grp b	F	F	F	
Schr2 X12	-	F	F	F	F	Orp c	F	F	F	
Schr3 X13		F	F	F	F	Grp d -	E	F	F	
-		F	F	F	F	Grp e	F	F	F	
Schr4 X14		F	F	F	F	Grp f	F	F	F	
	-	F	F	F	F	Gep g -	F	F	F	
	FILL OF	F	F	F	F	Grp.h	F	F	F	

Parameter setting software

A Yokota software tool is available for each YETC controller, with which the parameter sets can be conveniently managed on the workstation computer or laptop.

The control device and the computer are connected to each other via the serial RS-232 interface using a straight cable. The data exchange takes place in ASCII character code. The YETC functions as a data communication equipment (DCE) and the connected computer as a data terminal equipment (DTE).

EC impulse wrenches

A non-contact torque sensor is integrated in the system wrench, which determines the torque generated at the output shaft of the wrench and converts it into an electrical signal. The strain gauges mounted on the output shaft of the tool are inductively supplied with a defined measuring current. The output current is also tapped inductively and fed to the control system. There, the system processor calculates the torque from the difference between the input and output current, corresponding to the torsion in the output shaft, and compares this with the programmed parameters (upper and lower torque limit, shut-off value). The torque setting of the impulse wrench is made at the hydraulic pulse unit.



YETC-230EA / -230EA4

- 2-channel control unit: or as a 4-channel control unit for up to four system wrenches in a definable
- sequence Torque control
- Alternatively as 230EA(4)-L with LAN port



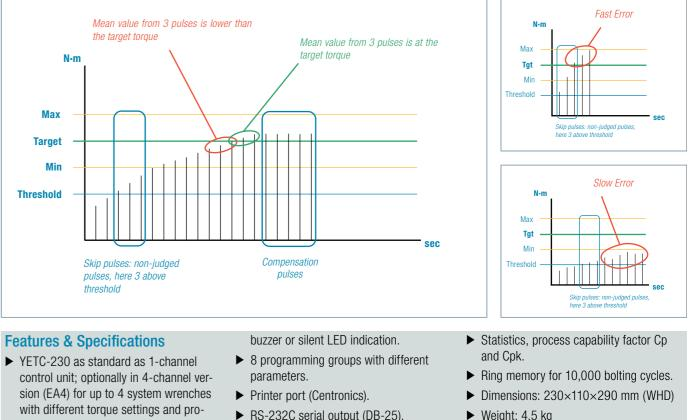
• 1-channel control unit:

- two system wrenches can be used at the same time Toraue control
- Alternatively as 330EA2-L
- with LAN port





EC Tightening System with Torque Control – YETC-EA



- with different torque settings and programming (alternate use).
- ▶ YETC-330 in 2-channel version for simultaneous use of 2 impulse wrenches.
- Easy programming according to the bolting parameters.
- ▶ Improved electronics for even more accurate and faster torque calculations.
- Torque calculation over several impulses (average value) - ref. to above graph.
- Programmable number of additional pulses to compensate for settling (for soft joints).
- Poka-Yoke: error-free tightening.
- ► Two-step fastening possible.
- ► System impulse wrenches with audible

FRONT PANEL





Phone: +49 40 303 989 100 • e-Mail: info@zemo-tools.de



- ► External shut-off valve.

light"), etc.

programmable).

Date/time stamp.

processes.

Serial output

puts).

- ▶ 8 signal inputs, 8 potential-free output relays, allow integration into the production line (PLC), connection of a multicoloured light signal column ("stack
- (for YETC-330 with 10 inputs / 10 out-
- Bi-directional communication.
- Automatic group change (sequence)
- Timer function for group bolting.
- Can be integrated into all production

- ▶ Weight: 4.5 kg
- ► Voltage: AC 100V 240V, 50/60 Hz
- ► Energy consumption: 30 W

LAN version

- Network interface 8P8C (RJ-45)
- ▶ Ethernet 100 BASE-TX/10 BASE-T, autodetect.
- Netzwork protocol TCP/IP.
- ▶ 9 pin serial interface RS-232 (instead of 25 pin).
- ► YETC-230 optional as 4 channel version (EA4-L).









Kompakte Twin-Blade

ZEMO

Pneum. EC System Impulse Wrench – TKa / YED series





Basic system configuration

- ► Tool controller YETC-
- ► EC impulse wrench series YEX, YED and TKa
- ► Solenoid valve SVC
- ► Air hose/control cable set. 7 m

Optional equipment

- ▶ Pair of valves for 2-stage bolt connection
- Protocol printer with data cable
- ► Air hose/control cable set 10 m or 15 m
- ► Light signal tower (stack)
- Socket change box
- Spiral hose with integrated control cable, max. 15 m
- ► Barcode scanner

Yokota system impulse wrench

The TKA and YED impulse wrenches are similar to the YEX series, but equipped with a doublechamber air motor. These impulse wrenches quickly reach the desired torque. Due to a high number of impulses per second, an exact torque adjustment is possible.

In addition, the TKa series is lighter, may be operated without oil and offers optimal ergonomic features.

LEDs

The TKa series can optionally be supplied with green/red LEDs instead of the acoustic signal transmitter (ref. small pictures on the right) - silent and visible all around: from above, below, left, right, front, rear.

ma.: YED-2403



Torsion measurement during fastening

The strain gauges are mounted on the main shaft and measure the torsion on the shaft at every impulse and as close as possible to the bolted joint. This minimises tolerances and interference. The electronic signals are transmitted by induction from the drive to the outer housina.

Due to this principle, the Yokota transducer is very reliable, accurate and without wear. In other words: "The perfect tool for tightening connections in production".

Series TKa / YED

Тур	9		Model	ltem No.	Bolt Capacity	RPM	Torque Range*	Air Cons.	Dimei A	nsions B	Weight	Pipe Thread	Hose ID	Vibra- tion	Noise Level
	SqD	Hex			Ø	min ⁻¹	N∙m	l/s	m	m	kg	Zoll	mm	m/s²	dB(A)
	-	1/4	TKa 60 A	420637	M6	6000	11 - 16	4.5	179	21	1.26	1/4	6.35	2.1	71
	-	1/4	TKa 70 A	420642	M6-M8	7 0 0 0	20 - 27	5.3	179	21	1.26	1/4	6.35	2.1	75
	-	1/4	TKa 80 A	420659	M8	7 000	24 - 33	5.3	186	21	1.33	1/4	6.35	2.1	77
	3/8	-	TKa 60	420638	M6	6000	14 - 20	4.5	179	21	1.26	1/4	6.35	2.1	71
_	3/8	-	TKa 70	420643	M6-M8	7 000	24 - 33	5.3	179	21	1.26	1/4	6.35	2.1	75
Pistol	3/8	-	TKa 80	420657	M8	7 0 0 0	32 - 46	5.3	186	21	1.33	1/4	6.35	2.1	77
<u>a</u>	3/8	-	TKa 90	420645	M8-M10	6 500	47 - 60	6.8	195	23	1.50	1/4	9.5	2.1	78
	1/2	-	TKa111	420647	M10-M12	5 500	65 - 105	8.8	209	25.5	1.86	1/4	9.5	2.2	80
	1/2	-	TKa 120	420648	M12	5900	85 - 130	10	223	29	2.46	1/4	9.5	2.2	82
	1/2	-	TKa 140	420649	M14	5200	100 - 160	13	235	29	2.88	1/4	9.5	2.2	84
	1/2	-	TKa 150	420654	M14-M16	4 200	150 - 220	13.2	241	32.5	3.41	1/4	9.5	2.4	84
٩	3/4	-	YED-200	420976	M18-M20	2300	220 - 310	18.3	307	40	6.8	1/2	12.7	4.2	86
S	1	-	YED-240 S	420678	M20-M24	2 300	360 - 470	28.3	452	53	11.2	1/2	12.7	15.0	92

* Torque specification is for guidance only, based on manufacturer's tightening tests at 0.6 MPa. Due to different influencing factors, values may deviate in practice.



JOKOTƏ

Pneum. EC System Impulse Wrench – YEX series



Img.: YEX-150 S

Yokota developed "intelligent" tightening tools more than 30 years ago - today widely known as system wrenches. The impulse wrenches equipped with electronic torque control are used for the documented assembly of bolted connections. The system offers shut-off of the impulse wrench at the desired torque with further indications such as too low or too high torque, fault detection or reporting, counting of bolted joints, group control, line production management, data storage, etc.

Yokota has equipped the impulse wrenches with an integrated transducer (system wrench). In conjunction with the YETC control unit, the torque can be controlled, checked and optionally also printed out or exported via its data interface.

For impulse wrenches we recommend power sockets and extensions with sleeve drive – less tolerance, less wear for a permanently constant power output. In order to achieve maximum productivity, accuracy and durability, it has proven itself to use impulse wrenches up to approx. 80% of their capacity.

Series YEX

Гуре	;		Model	ltem No.	Bolt Capacity	RPM	Torque Range*	Air Cons.	Dimer A	isions B	Weight	Pipe Thread	Hose ID	Vibra- tion	Noise Level
	SqD	Hex			Ø	min ⁻¹	N∙m	l/s	m	m	kg	Zoll	mm	m/s²	dB(A)
	-	1/4	YEX-100 SA	420585	M5	8 000	4 - 6	3.7	296	23	1.20	1/4	9.5	3	77
	-	1/4	YEX-120 SA	420596	M4-M5	7 000	5 - 8	4.2	276	23	1.38	1/4	9.5	3	77
	-	1/4	YEX-150 SA	420603	M5-M6	8 0 0 0	8 - 13	5.0	276	23	1.37	1/4	9.5	3.3	77
ŧ	-	1/4	YEX-300 SA	420615	M6	8 0 0 0	9 - 18	5.2	313	27	1.77	1/4	9.5	5.3	78
Straight	-	1/4	YEX-500 SA	420630	M6-M8	7800	17 - 31	5.5	334	27	2.30	1/4	9.5	6.6	76
55 55	3/8	-	YEX-150 S	420602	M5-M6	9000	10 - 16	5.0	275	23	1.36	1/4	9.5	3.3	77
	3/8	-	YEX-300 S	420605	M6	8000	13 - 20	5.2	312	27	1.76	1/4	9.5	5.3	78
	3/8	-	YEX-500 S	420620	M6-M8	7800	19 - 34	5.5	333	27	2.29	1/4	9.5	6.6	80
	3/8	-	YEX-700 S	420640	M8	7 500	29 - 51	6.2	333	27	2.36	1/4	9.5	6.6	80
	-	1/4	YEX-120 A	420595	M5-M6	7 000	5 - 8	4.2	223	23	1.58	1/4	9.5	3	74
	-	1/4	YEX-150 A	420601	M5-M6	9000	8 - 13	5.0	223	23	1.58	1/4	9.5	3	74
	-	1/4	YEX-501 A	420666	M6-M8	8 200	22 - 40	5.8	227	26.5	2.15	1/4	9.5	1.6	76
	3/8	-	YEX-120	420590	M5-M6	7 000	6 - 9	4.2	222	23	1.57	1/4	9.5	3	74
_	3/8	-	YEX-150	420600	M5-M6	9000	10 - 16	5.0	222	23	1.57	1/4	9.5	3	74
Pistol	3/8	-	YEX-501	420661	M6-M8	8200	24 - 44	5.8	234	26.5	2.14	1/4	9.5	1.6	76
<u>ш</u>	3/8	-	YEX-701	420671	M8-M10	8000	34 - 62	6.3	246	26.5	2.38	1/4	9.5	1.6	78
	1/2	-	YEX-901	420681	M10	6100	44 - 78	8.3	257	33.5	2.94	1/4	9.5	2.3	77
	1/2	-	YEX-1400	420685	M10-M12	5900	78 - 118	10.5	266	34	3.99	1/4	9.5	3	78
	1/2	-	YEX-1900	420690	M12	5800	88 - 137	10.5	285	39	4.61	1/4	9.5	3	80
	3/4	-	YEX-3000	420695	M16	4000	176 - 235	12.2	309	40	6.42	1/4	12.7	4	80



Torque specification is for guidance only, based on manufacturer's tightening tests at 0.6 MPa Due to different influencing factors, values may deviate in practice.

ZEMO Vertriebs GmbH • Ausschläger Weg 41 • 20537 Hamburg • Germany

www.zemo-tools.de







Img.: YEX-1400

A fastening process takes only 1-2 seconds and is carried out effortlessly with one hand.

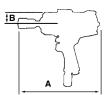
The system can be integrated into the assembly process for process-safe tightening.



The strain gauges are mounted on the drive shaft and measure the torsion on the drive shaft at every impulse and as close as possible to the bolted joint. The electronic signals are transmitted by induction from the drive to the outer housing. Due to this principle, the YOKOTA transducer is very reliable, accurate and without wear - in other words "the perfect tool for bolted ioints in production".



IB		1
	A	-









Pneum. EC Tightening System with Angle Monitoring - YETC-ER





According to the German *VDI quideline* 2862 for the use of bolting systems in the automotive industry, bolted joints are divided into clear categories. The quideline is also a quide for the selection and use of suitable tightening tools or bolting systems.

The Yokota EC tightening system consists of the YETC-R control unit, TKa impulse wrench, solenoid valve for compressed air control and other optional system components.

In order to be able to statistically evaluate and document safety-relevant bolt joints of category A and, of course, to tighten them with the correct pre-tensioning force, Yokota has equipped the impulse wrenches with an integrated measuring transducer. In connection with the YETC-R control unit, the torque can be controlled, the **angle of rotation** monitored and, of course, recorded. The number of pulses, which is also monitored, serves as a control variable. The exact parameterisation for individual tightening situations (soft - hard) is possible.

Zero-error assembly

The Yokota control unit YETC-R has been specially developed to meet the requirements of a process-safe system. All bolted joints are measured, evaluated,




counted and stored in the control unit and/or workplace computer.

The YETC-R offers comprehensive programming options for individual adjustment to the bolting parameters. The improved electronics enable even more accurate and faster torque calculations.

The programmable monitoring of bolt groups allows changing from group to group without operating the control unit. Control by external signals is also possible, e.g. by socket spanner change box. Thus, the Yokota control unit YETC-R fully supports the integration into a Poka-Yoke system: accept zero faults, produce zero faults, pass on zero faults.

Networkable

The YETC-R is available in various equipment versions. Several input/output relays also enable a variety of additional uses, such as integration into the production line, signal lights, etc. Thus, the modular and expandable system can be individually configured and installed as required. Optionally, the control unit is also available in a network-compatible version (LAN version).



Analysing software

A Yokota software tool is available for each YETC control unit, with which the parameter sets can be conveniently managed on the workplace computer.

After each bolting operation, the control unit can output a rotation angle-torque curve that can be displayed on the computer.

EC impulse wrenches

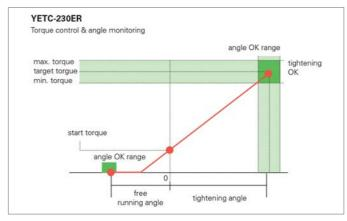
A non-contact torque sensor is integrated in the system wrench, which determines the torque generated at the output shaft of the wrench and converts it into an electrical signal. The strain gauges mounted on the output shaft of the impulse wrench are inductively supplied with a defined measuring current. The output current is also tapped inductively and fed to the control system. There, the system processor calculates the torque from the difference between the input and output current, corresponding to the torsion in the output shaft, and compares this with the programmed parameters (upper and lower torque limit, shut-off value). The torque setting of the screwdriver is made at the pulse cell.

In addition to the existing torque control, the integration of an **angle sensor** also enables rotation angle and time monitoring. The extremely compact integrated encoder detects both the angle and direction of rotation from 1 degree.



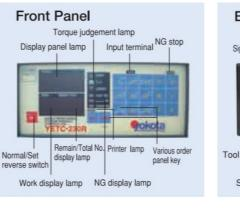
JOKOTƏ

Pneum. EC Tightening System with Angle Monitoring – YETC-ER



Features & Performance

- ▶ YETC-230 = 1-channel control unit.
- ▶ YETC-330 = 2-channel control unit for simultaneous use of 2 wrenches.
- Easy programming according to the bolting parameters.
- ► Convenient programming on a PC.
- Improved electronics for even more accurate and faster torque calculations.
- ► Torque calculation over several impulses (average value) - cf. above graphic.
- Programmable number of after-pulses to compensate for settling (on soft joints).
- PokaYoke: error-free bolting.
- Two-step tightening possible.
- ► System impulse wrenches with acoustic signal or LED display.
- ▶ 8 programming groups with different parameters.
- ► Automatic group change (sequence programmable)
- Date/time stamping.
- ► Timer function for group bolting.
- External shut-off valve.
- ▶ 8 signal inputs, 8 output relays potential-

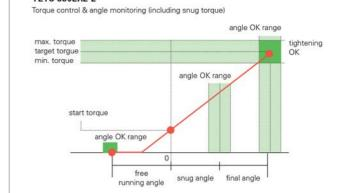








YETC-330ER2-L



free, allow integration into the production line (SPS), connection of a multi-coloured light signal column ("traffic light"), etc. (on YETC-330 with 10 inputs / 10 out-

Printer interface (Centronics).

puts).

processes.

and Cpk

cycles.

LAN version

todetect.

of 25-pin).

PC.

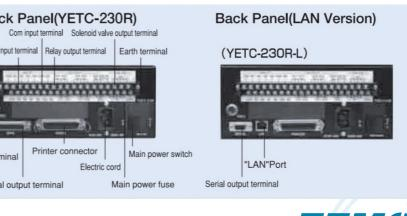
- RS-232C serial output (DB-25).
- Bidirectional communication.
- Can be integrated into all production
- Statistics, process capability factor Cp
- Rina memory for 10.000 tightening
- ► Display of a torque-angle curve on the
- Network interface 8P8C (RJ-45). Ethernet 100 BASE-TX/10 BASE-T, au-
- Network protocol TCP/IP. Serial interface 9-pin RS-232C (instead)
- Two IP addresses for YETC-330ER2-L.

Parameter

- Upper/lower torque limit
- ► Target torque (cut-off)
- ► Threshold value
- ► High/low air pressure switch
- ► Upper/lower free wheel angle limit
- Upper/lower tightening angle limit
- ► Number of unrated pulses (skip)
- Start error (double bolting)
- ► Cycle error (thread seizure)
- Number of add-pulses (compensation)
- ▶ Bolt counting mode
- ► Relay active duration
- ► Co-efficient
- Number of pulses for mean value calculation
- Evaluation time

General specification

- ► Dimensions: 230×110×290 mm (WHD)
- ▶ Weight: 4.55 kg
- ► Voltage: AC 100V 240V. 50/60 Hz
- Power consumption: 30 VA
- Control cable 5 / 7 / 10 m (optional)



www.zemn-tools.de





Pneum. EC Tightening System with Angle Monitoring – YETC-ER

With the curve history PC software, free running the vertical axis and time on the horizontal axis or angle 43°, upper limit of end tightetime/angle/torgue and time/angle/pulse count/ torque at end tightening can be confirmed, and the angle-torque curve can be displayed as a graph. In addition, the data downloaded from this software can be saved on the PC and the saved data can also be confirmed.

Note: "Angle" means "angle of rotation". As for the curve progression software, it should be necessary to install the original Yokota software.

As a display function of the curve progression, the graph can be switched with torque/angle on speed angle 5040°, lower limit of end tightening

Curve – Normal bolting

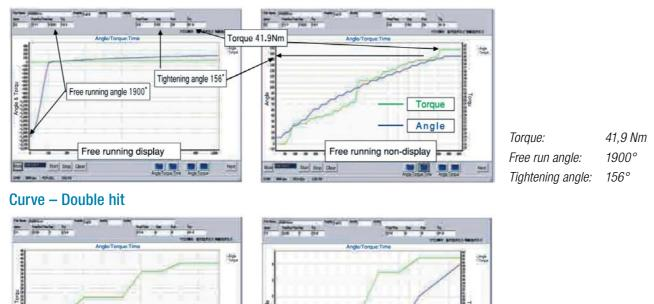
with angle on the vertical axis and torque on the ning angle 158°. horizontal axis as below.

Below are examples of curves with the following bolt and setup configuration for normal tightening, double tightening and tightening with a foreign object that has entered the thread.

Screw used: M10x20mm: Setup configuration: Max torque 45 Nm, cut-off torque 40 Nm, min torgue 35 Nm, threshold torgue 15 Nm, lower limit of free speed angle 30°, upper limit of free

> Torque Angle

As a corresponding result, the torque value is within the acceptable range, but the free running angle and the end tightening angle are not within the preset range, showing that it may be possible to judge the tightening angle as abnormal.

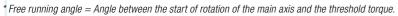


Start Stop Claar

Curve – Tightening with contaminants in the thread



The both free running angle and tightening angle decrease to low values.



* End tightening angle = Angle between threshold torque and final tightening.

Note: For the free running display screen in the curve progression software, the angle at the point where the torgue reaches the threshold torgue is considered 0° and is displayed that way. Therefore, the minus direction is displayed until the drive axis of the tool starts turning.



Start Stop Clear



0.3 Nm

1361°

41.1 Nm

1°

Toraue:

Free run anale:

Tightening angle: 4°

JOKO73

Pneum. EC-System Impulse Wrench – TKa series w Angle Sensor





torque

rance range

System impulse wrench with integrated angle sensor

More than 30 years ago, Yokota developed intelligent bolt tightening tools that fit into a process-safe system. Because of the increasing market demand for accuracy and troubleshooting, Yokota integrated the additional rotation angle monitoring function. Electronic torque and angle management – this is the kind of advanced technology that challenges Yokota.

Fully monitored bolting operations

In addition to the existing torque control, the integration of an angle sensor also enables rotation angle and time monitoring.

Blind hole detection

Series TKa with Angle Sensor

Туре	;		Model ¹⁾	ltem No.	Bolt Capacity	RPM	Torque Range ²⁾	Air Cons.	Dimer A	nsions B	Weight	Pipe Thread	Hose ID	Vibra- tion	Noise Level
	SqD	Hex			Ø	min ⁻¹	N∙m	l/s	m	m	kg	Zoll	mm	m/s ²	dB(A)
	-	1/4	TKa 600 A	421001	M6	6000	11 - 16	4.5	189	21	1.34	1/4	6.35	2.1	71
	-	1/4	TKa 700 A	421003	M6-M8	7 000	20 - 27	5.3	189	21	1.34	1/4	6.35	2.1	75
	-	1/4	TKa 700 A-C	421008	M6-M8	7 000	20 - 27	5.3	189	21	1.34	1/4	6.35	2.1	75
	3/8	-	TKa 600	421000	M6	6000	14 - 20	4.5	189	21	1.34	1/4	6.35	2.1	71
	3/8	-	TKa 600-C	421005	M6	6000	14 - 20	4.5	189	21	1.34	1/4	6.35	2.1	71
	3/8	-	TKa 700	421050	M6-M8	7 0 0 0	24 - 33	5.3	189	21	1.34	1/4	6.35	2.1	75
	3/8	-	TKa 700-C	421015	M6-M8	7 0 0 0	24 - 33	5.3	189	21	1.34	1/4	6.35	2.1	75
	3/8	-	TKa 800	421060	M8	7 0 0 0	32 - 46	5.3	198	21	1.39	1/4	6.35	2.1	77
_	3/8	-	TKa 800-C	421065	M8	7 000	32 - 46	5.3	198	21	1.39	1/4	6.35	2.1	77
Pistol	3/8	-	TKa 900	421010	M8-M10	6500	47 - 60	6.8	204	23	1.50	1/4	9.5	2.1	78
ш.	3/8	-	TKa 900-C	421035	M8-M10	6500	47 - 60	6.8	204	23	1.50	1/4	9.5	2.1	78
	1/2	-	TKa1110	421021	M10-M12	5 500	65 - 95	8.8	220	25.5	1.97	1/4	9.5	2.2	80
	1/2	-	TKa1110-C	421026	M10-M12	5 500	65 - 95	8.8	220	25.5	1.97	1/4	9.5	2.2	80
	1/2	-	TKa 1200	421070	M12	5900	85 - 130	10	237	29	2.60	1/4	9.5	2.2	82
	1/2	-	TKa 1200-C	421075	M12	5900	85 - 130	10	237	29	2.60	1/4	9.5	2.2	82
	1/2	-	TKa1400	421030	M14	5200	100 - 160	13.1	246	29	3.00	1/4	9.5	2.2	84
	1/2	-	TKa1400-C	421055	M14	5200	100 - 160	13.1	246	29	3.00	1/4	9.5	2.2	84
	1/2	-	TKa 1500	421040	M14-M16	4200	150 - 220	13.2	254	32.5	3.60	1/4	9.5	2.4	84
	1/2	-	TKA 1500-C	421045	M14-M16	4200	150 - 220	13.2	254	32.5	3.60	1/4	9.5	2.4	84



Models whose designation ends in "-C" are equipped with LED instead of the acoustic transmitter Torque specification is only a guide value, based on the manufacturer's bolting tests at 0.6 MPa. Due to different influencing factors, practical values may deviate.





Detection of tightening errors

By monitoring the angle of rotation during the tightening process, it is possible to detect all kinds of errors that were previously difficult to detect with conventional torque-controlled tightening tools alone:

Detection of insufficient or excessive

· Coefficient of friction outside the tole-

- Fastener too short or too long
- Cross thread detection
- Crooked thread detection
- Damaged thread detection
- Double tightening detection





LEDs

Almost all TKa models are optionally available with green/red LEDs instead of the acoustic signal transmitter - visible all around: from above, below, left, right, front, rear.

Sensitive angle sensor

The extremely compact integrated encoder detects both angle and direction of rotation from 1 degree.



Electr. EC Tightening System with Angle Monitoring - YETC-500



- ▶ Direct measuring of the angle of rotation and contactless signal transfer.
- Reliable detection of damaged threads, double tightenings, obstructions, etc.
- Almost no reaction forces due to the hydraulic impulse mechanism.
- High-intensity LED for illuminating the fastener head.
- ► Combinations of acoustic signals and/or LED (green/ red) for feedback of iO/NiO

Front Panel

Touch panel type LCD

USB connector

RS-232C serial connector

www.zemo-tools.de

1 a 1 7 3531 OK





Hybrid Technology

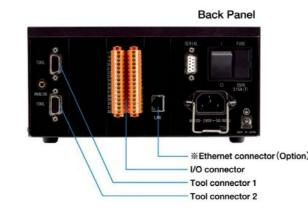
The number of adjustable parameter sets has been increased to 20. This significantly improves adaptability to different work processes.

For each of the 20 parameter sets, the motor speed can be adjusted in three stages to suit the respective bolting operation.

The touch panel LC colour display with plain text allows more comfortable parameter input. In addition to displaying the tightening torque, angle of rotation and number of pulses, it also offers a graphic display of the torque curve.

The measuring coefficient of the impulse wrench is automatically recognised; this saves set-up time and avoids setup errors.

- Group monitoring function (counting); signalling of group end acoustically/optically at the tool as well as at the relav output of the controller.
- Output of the tightening results to PC or PLC via different interfaces: USB. RS-232C, 10 I/O and optional Ethernet interface.
- Storage of parameter sets and tightening results on USB storage medium. This makes it independent of the PC workstation.
- Simultaneous use of two wrenches on one controller possible.
- Connection to existing Yokota controller possible.



* One amplifier (e-PDA) is required per e-system wrench. With 2-channel specification, 2 tools can be used simultaneously; with 4-channel version, 4 tools can be used in definable order (not simultaneously)



Electr. EC System Impulse Wrench – e-M series with Angle Sensor



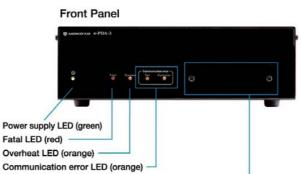
ted strain gauge torque transducer and angle of rota-

tion sensor enables a considerable reduction in energy

consumption with the highest repeatability and superior

During the tightening process, four different parameters are measured and monitored: torque – angle of rotation – time - number of pulses. The tightening result is evaluated from the curves of torque, angle of rotation and time. This enables the highly accurate detection of double or other incorrect tightening. to 20.

Torque and rotation angle are measured directly at the front of the shaft to ensure the highest accuracy of measurement. The rotation angle sensor is an extremely compact (PAT) rotation encoder that detects both angle and direction of rotation with an accuracy of 1° with contactless signal transfer.



Speed setting at connecting with YETC-210R,220R,300R,320R: (Low, Middle, High)

Series e-M

working efficiency.

Туре	9		Model	ltem No.	Bolt Capacity	RPM	Torque Range*	Spindle Offset	Length	Weight	Vibra- tion	Noise Level
	SqD	Hex			Ø	min ⁻¹	N∙m	mm	mm	kg	m/s²	dB(A)
	3/8	-	e-M 500	430700	M5-M6	300 - 4800	3 - 10	32,5	236	2,10	<2,5	75
Pistol	3/8	-	e-M700	430710	M6-M8	300 - 4800	7,5 - 35	32,5	236	2,18	<2,5	75
Pis	3/8	-	e-M 900	430720	M8-M10	300 - 4800	30 - 60	32,5	236	2,25	<2,5	78
	1/2	-	e-M1100	430730	M10-M12	300 - 4800	50 - 90	32,5	248	2,52	<2,5	80



Torque specification is for guidance only, based on manufacturer's tightening tests at 0.6 MPa Due to different influencing factors, values may deviate in practice.

36

- ▶ Pulse cell equipped with separate fan. Standard as 2-channel unit; optional 4-channel.*
- Optional with Ethernet/LAN interface RJ-45.

results to the worker.

Motor speed freely adju-

stable in the control, three

Trigger start – screwing in –

different speed settings:

final fixing

<u>ش</u> «







Thanks to the newly developed "Outer Rotor Servo Motor" and the composite housing, the Yokota e-wrench has the lowest weight in its class.

To suppress heat generation, the motor is equipped with a newly developed cooling fan. The size of the motor has been reduced and weight saved. In addition, the number of possible fastenings per minute has been increased


To avoid thread damage: Turning a fastener backwards to adjust to a preset angle of rotation at the beginning of the tightening process.





Sustainability

- ► Pulse cell supported on two sides by ball bearings (PAT.P).
- ► Integrated relief valve (PAT.P) to reduce oil pressure on the seals.
- ► No compressor system needed, no pipes, no hoses, no solenoid valves
- ► No compressed air oil required, compatible with the environment and the user, especially in the vicinity of painting lines.
- ► Reduction of energy consumption - Lean and Green.



Back Panel







EC Tightening System with Angle Control - CONTROL Pro+

Logical

The customer-specific criteria for a

bolting operation or a torgue test can

be converted into an individual bolting

sequence programme. Programming

and modification can be carried out

directly on the controller by means of

plain-text menu guidance that can be

switched between two languages - or

via the convenient MultiPro software.

Up to 3000 instructions can be stored

The desired programme is called up

via a direct start signal and the faste-

ning process is started with the pro-

grammed instructions. With the tool

start the bolting process begins and

the bolting is carried out in several

steps according to the entered para-

During the tightening process, the

system continuously takes measure-

ments. An OK/NOK evaluation is car-

ried out for each bolting stage and

after the last bolting stage has been

completed, the result is displayed on

the LC screen – optionally in graphic

The production data can be stored in

the unit and recorded in the statistics

memory. The data can be output as

required for documentation purposes.

in 256 programmes.

meters (tolerance limits).

mode



Smart & hybrid – made in Germany

The CONTROL Pro+ provides you with a high-end EC system impulse wrench control for the direct measurement of torque, angle of rotation and number of impulses. The EC impulse wrench is controlled, monitored and switched off reproducibly via individual screw-in procedures that are parameterised according to customer specifications. Even in complex screwdriving applications with the highest precision requirements, the reliable system electronics work with the highest repeat accuracy.

The CONTROL Pro+ is specially designed for controlling and shutting off EC impulse wrenches. For direct measurement of the torque and the angle of rotation, the AT system wrench co-developed by ZEMO is equipped with strain gauges and an angle sensor system. Standard EC impulse wrenches from Yokota's TKa series can also be connected by means of the Impulse Converter Electronics (ICE) specially developed for the CONTROL Pro+.

- Rotation angle, torgue and pulse number controlled **AT impulse wrenches**; incl. automatic wrench recognition and control parameterisation for safety-relevant bolted joints according to VDI/VDE guideline 2862, category
- Torque and pulse number controlled Yokota system wrenches for safety-relevant bolted joints according to VDI/VDE quideline 2862, category A.



Functional

- ▶ Measurement according to VDI/ VDE 2862.
- Large LCD with graphic display of readings value.
- Three-colour LED status displays for torque, angle of rotation and number of pulses.
- Freely programmable tightening sequences.
- Single-step operation (test of the programme sequence).
- Clear text programming and parameterisation on the unit or via supplied PC software.
- 4 status outputs for OK, NOK, READY and PG ready.
- 4 inputs for the programme selection.
- Output of measured values via printer interface, PC port or Profi-Bus, and/or storage on CF card.
- Optional Ethernet interface (TCP/ IP).
- XML-capable, according to Volkswagen Group specifications.
- Convenient integrated statistics function.
- Automatic self-test.
- Access control, access journal, user administration.
- Released in the VW Group.
- ► Full parameterisation via supplied MulitControl PC software.



Pneum. EC System Impulse Wrench – AT series w Angle Control



Clear

The electronics check each parameter for plausibility before. during and after bolting and simultaneously monitor the system stability. In case of irregularities, the control unit displays this in plain text and goes into "malfunction" mode if necessary.

The torque value determined directly via strain gauges as well as the number of pulses and the angle of rotation are shown on the large multifunction display. It is also possible to display a tightening curve. The result of the OK/ NOK judgement is also visualised on the screen. The LED fields

value monitoring show the status of the determined torque and angle of rotation clearly visible.

Variable

Varying air pressures can be specified via our digital proportional valve. A tightening process in several stages is thus realised.

- Short screw-in times.
- Single-handed operation, without counterholder.
- · Best pretensioning force within the connection. High repeatability.
- Quick change of position of the pistol.

Series AT (Angle/Torque)

"Torque" and "Angle" of the limit

001	103 7		ingic/ ioi	quu)											A
Туре	;		Model	ltem No.	Bolt Capacity	RPM	Torque Range*	Air Cons.	Dimer A	nsions B	Weight	Pipe Thread	Hose ID	Vibra- tion	Noise Level
	SqD	Hex			Ø	min ⁻¹	N∙m	l/s	m	m	kg	Zoll	mm	m/s ²	dB(A)
	-	1/4	AT-60 A	D100100	M6	6000	11 - 16	4.5	209	22	1.4	1/4	6.35	2.1	71
	-	1/4	AT-70 A	D100200	M6-M8	7 000	20 - 27	5.3	211	22	1.4	1/4	6.35	2.1	75
	-	1/4	AT-80 A	D100300	M8	7 000	24 - 33	5.3	231	22	1.5	1/4	6.35	2.1	73
	3/8	-	AT-60	D100150	M6	6000	14 - 20	4.5	209	22	1.4	1/4	6.35	2.1	71
_	3/8	-	AT-70	D100250	M6-M8	7 000	20 - 35	5.3	211	22	1.4	1/4	6.35	2.1	75
Pistol	3/8	-	AT-80	D100350	M8	7 000	32 - 46	5.3	231	22	1.5	1/4	6.35	2.1	73
	3/8	-	AT-90	D100400	M8 - M10	6500	47 - 70	6.8	234	24	1.7	1/4	9.5	2.1	78
	1/2	-	AT-111	D100450	M10-M12	6000	65 - 105	8.8	242	26	2.1	1/4	9.5	2.2	80
	1/2	-	AT-120	D100500	M12	5900	85 - 130	10	266	28	2.6	1/4	9.5	2.2	82
	1/2	-	AT-140	D100550	M14	5200	100 - 160	13	278	30	3.1	1/4	9.5	2.2	84
	1/2	-	AT-150	D100600	M14-M16	4 200	150 - 220	13.2	285	32	3.7	1/4	9.5	2.4	84



www.zemo-tools.de

Phone: +49 40 303 989 100 • e-Mail: info@zemo-tools.de





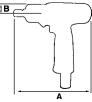




Options

- Signal light stack for OK/ NOK.
- Programme selector switch.
- ► XML-capable variant according to VW Group standard available.
- ► I/O extension box.
- ► ControlPro+ software for programming/parameterisation, administration, backup, process analysis, statistics and data export.
- ControlPro+ Database for traceable documentation of production data.
- ► Ethernet interface (TCP/IP).





Torque specification is for guidance only, based on manufacturer's tightening tests at 0.6 MPa





Power Sockets with Sleeve Drive – for impulse tools



Sleeve Drive Power Sockets

Optimum performance and safety when working with hand-held impulse wrenches can only be achieved with particularly suitable power sockets and extensions

At the request of the renowned Japanese impulse tool manufacturer Yokota, the Action[®] power sockets with sleeve drive were developed to further improve the quality of the bolted connection with impulse wrenches.

Action® power sockets with spindle guide offer excellent power transmission because they do not sit solely on the square drive of the impulse tool shaft, but are also guided by the round shaft of the drive spindle. This means that these special power sockets have minimal play between the socket and the drive spindle of the impulse tool. Last but not least, the "sleeve drive" avoids the transmission of vibrations to user and machine.

Effect: The recessed fit reduces "wobbling", the tightening torques become even more accurate, wear occurs much later, the noise level and vibration are reduced, and the health of the workers is protected.



Key advantages

- Improved power transmission due to lower torque losses
- ✓ Less wear on plug-in tool and impulse wrench
- Reduced vibration
- ✓ Reduced noise level
- ✓ Prevention of repetitive strain injury (RSI), carpal tunnel syndrome (CTS), etc.



An O-ring inserted in the drive end of the spindle-guided Action[®] power sockets optimises the tight fit on the impulse tool shaft and thus ensures the immediate transmission of the specified torque without significant loss of force. In addition, the service life is further increased.

Application advise

INFO

Worn sockets cause a loss of power and also wear out the square drive of the tool. This also causes increasing vibrations, which makes working more difficult.

Worn power sockets should therefore be replaced at an early stage.

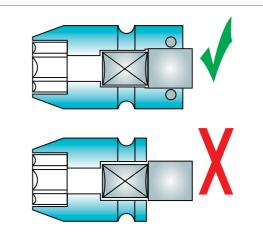








Power Sockets with Sleeve Drive – for impulse tools



All Action® power sockets are manufactured according to DIN 3121 and DIN 3129. Action® power sockets with sleeve drive are compatible with all impulse tools from the Japanese manufacturers Yokota and Uryu, as well as other brands with identical shaft geometry.

Action® power sockets with sleeve drive can be fitted to impulse wrenches with drive shafts of the following lengths and diameters:

Avoid "surface drive" sockets with impulse tools

INFO


We strongly advise against using "surface drive" sockets on impulse tools (whether standard, shut-off, cordless and EC).

Instead, we recommend using only power sockets with a standard hexagon and, if possible, also with a spindle guide ("sleeve drive").


- The play of the "Surface Drive" hexagon (Fig. 2 right) on the bolt head or nut can affect the torque accuracy.
- About twice the number of pulses is needed to reach the target torque, as the force flow between the "surface drive" and the bolt head or nut is considerably smaller than with a standard hexagon (Fig. 1).
- The "Surface Drive" causes higher vibrations.
- The "Surface Drive" causes higher noise levels.
- The "Surface Drive" causes faster wear of the sockets.





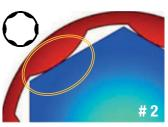


1 I-	Square Drive inch	D mm	L mm
а	3/8	12	≥ 10
	1/2	16	≥ 10
е	3/4	25	≥ 11.8



Standard Hexagon:

Small radius in the corner so that the socket engages the flat side of the screw head and not the corner. Larger contact surface ensures improved power transmission.



Hexagon with ,Surface Drive

Large radius in the corner to facilitate engagement with screw spindles.

With continuously rotating drives, the additional play has no influence on the torque accuracy. With impulse wrenches, on the other hand, this additional play is very disadvantageous, as there is then a kickback with each impulse instead of continuous contact with the socket.

Surface drive' sockets should therefore not be used for impulse wrenches.





Power Sockets with Sleeve Drive – Square Drive 3/8" 3/8



Model	Item	A/F	Form	L	D1	D2	L2
	No.	mm		mm	mm	mm	mm
KH 3/8 - 6	300006	6	AS	43	11	19	5
KH 3/8 - 8	300008	8	AS	43	13	19	7
KH 3/8 - 9	300009	9	AS	43	15	19	7
KH 3/8 - 10	300010	10	AS	43	16	19	8
KH 3/8 - 11	300011	11	SA	43	17.5	19	9
KH 3/8 - 12	300012	12	BS	43	19	19	9
KH 3/8 - 13	300013	13	AS	43	20	22	9
KH3/8 - 14	300014	14	AS	43	21	22	9
KH 3/8 - 15	300015	15	BS	43	22	22	11
KH 3/8 - 16	300016	16	CS	43	24	22	11
KH3/8 - 17	300017	17	CS	43	25	22	11
KH3/8 - 18	300018	18	CS	43	26	22	11
KH 3/8 - 19	300019	19	CS	43	27.5	22	11
KH 3/8 - 21	300020	21	CS	43	30	22	13

14	

Torx®	E						
Model	ltem No.	Torx #	Form	L mm	D1 mm	D2 mm	L2 mm
KH 3/8-E5	300410	E5	AS	43	8	19	4.5
KH 3/8-E6	300411	E6	AS	43	9	19	5
KH 3/8-E7	300412	E7	AS	43	9,5	19	6
KH 3/8-E8	300413	E8	AS	43	11	19	6.5
KH 3/8-E10	300414	E10	AS	43	13	19	7.5
KH 3/8-E11	300415	E11	AS	43	14	19	8
KH 3/8-E12	300416	E12	AS	43	15.5	19	8.5
KH 3/8-E14	300417	E14	AS	43	17.5	22	10
KH 3/8-E16	300418	E16	AS	43	18.5	22	11

Model	Item	A/F	Form		D1	D2	L2
WICHCI	No.	mm		mm	mm	mm	mm
KH3/8-6-100	300050	6	DS	100	10.5	22	4
KH 3/8-8-100	300051	8	DS	100	12.5	22	8
KH 3/8-10-100	300052	10	DS	100	15	22	8
KH 3/8-12-100	300053	12	DS	100	18	22	9
KH 3/8-13-100	300054	13	DS	100	19	22	9
KH3/8-14-100	300055	14	DS	100	20	22	9
KH 3/8-15-100	300056	15	DS	100	21	22	11
KH 3/8-16-100	300057	16	DS	100	22.5	22	11
KH 3/8-17-100	300058	17	DS	100	24	22	11
KH 3/8-6-150	300110	6	DS	150	10.5	22	4
KH 3/8-8-150	300111	8	DS	150	12.5	22	8
KH3/8-10-150	300112	10	DS	150	15	22	8
KH3/8-12-150	300113	12	DS	150	18	22	9
KH3/8-13-150	300114	13	DS	150	19	22	9
KH3/8-14-150	300115	14	DS	150	20	22	9
KH3/8-15-150	300116	15	DS	150	21	22	11
KH 3/8-16-150	300117	16	DS	150	22.5	22	11
KH 3/8-17-150	300118	17	DS	150	24	22	11
KH 3/8-6-200	300150	6	DS	200	10.5	22	4
KH 3/8-8-200	300151	8	DS	200	12.5	22	8
KH 3/8-10-200	300152	10	DS	200	15	22	8
KH 3/8-12-200	300153	12	DS	200	18	22	9
KH 3/8-13-200	300154	13	DS	200	19	22	9
KH 3/8-14-200	300155	14	DS	200	20	22	9
KH 3/8-15-200	300156	15	DS	200	21	22	11
KH 3/8-16-200	300157	16	DS	200	22.5	22	11
KH3/8-17-200	300158	17	DS	200	24	22	11
KH3/8-19-200	300159	19	DS	200	27	22	11

Application advise

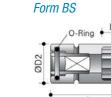
INFO

Worn sockets cause a loss of power and also wear out the square drive of the tool. This also causes increasing vibrations, which makes working more difficult.

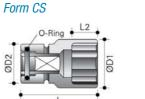
Worn power sockets should therefore be replaced at an early stage.

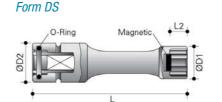
















3/8 **Power Sockets with Sleeve Drive** – Square Drive 3/8"





6-point – with magnet

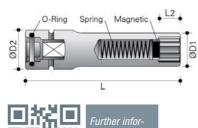
Model	Item	A/F	Form	L	D1	D2	L2
	No.	mm		mm	mm	mm	mm
KHM 3/8 - 6	300023	6	AS	43	11	19	5
KHM 3/8 - 7	300024	7	AS	43	12	19	5
KHM 3/8 - 8	300025	8	AS	43	13	19	7
KHM 3/8 - 9	300026	9	AS	43	15	19	7
KHM 3/8 - 10	300027	10	AS	43	16	19	8
KHM 3/8 - 11	300028	11	AS	43	17.5	19	9
KHM 3/8 - 12	300029	12	BS	43	19	19	9
KHM 3/8 - 13	300030	13	AS	43	20	22	9
KHM 3/8 - 14	300031	14	AS	43	21	22	9
KHM 3/8 - 16	300033	16	CS	43	24	22	11
KHM 3/8 - 17	300034	17	CS	43	25	22	11
KHM 3/8 - 18	300035	18	CS	43	26	22	11
KHM 3/8 - 19	300036	19	CS	43	27	22	11
KHM 3/8 - 20	300037	20	CS	43	28	22	13
KHM 3/8 - 21	300038	21	CS	43	30	22	13
KHM 3/8 - 22	300039	22	CS	50	31	22	13
KHM 3/8 - 23	300040	23	CS	50	32	22	13
KHM 3/8 - 24	300041	24	CS	50	34	22	13
KHM 3/8 - 25	300042	25	CS	50	35	22	13
KHM 3/8 - 26	300043	26	CS	50	36	22	13
KHM 3/8 - 27	300044	27	CS	50	38	22	13





O6-point	6-point – deep – with magnet											
Model	ltem No.	A/F mm	Form	L mm	D1 mm	D2 mm	L2 mm					
KHM 3/8-10T	300330	10	FS	100	16	19	5					
KHM 3/8-12T	300332	12	FS	100	18.5	19	6					
KHM 3/8-13T	300333	13	FS	100	20	22	6					
KHM 3/8-14T	300334	14	FS	100	21	22	6					
KHM 3/8-16T	300336	16	FS	100	24	22	7					

Form FS



ation availa e 24 / 7 on

ZEMO Vertriebs GmbH • Ausschläger Weg 41 • 20537 Hamburg • Germany

42

Phone: +49 40 303 989 100 • e-Mail: info@zemo-tools.de



6 -point	– long –	- with	magi	net			
Model	Item	A/F	Form	L	D1	D2	L2
	No.	mm		mm	mm	mm	mm
KHM 3/8-6-100	300210	6	DS	100	11	19	3
KHM 3/8-7-100	300211	7	DS	100	12	19	3
KHM 3/8-8-100	300212	8	DS	100	13	19	4
KHM 3/8-9-100	300213	9	DS	100	15	19	4
KHM 3/8-10-100	300214	10	DS	100	16	19	4
KHM 3/8-11-100	300215	11	DS	100	17.5	19	5
KHM 3/8-12-100	300216	12	DS	100	18.5	19	5
KHM 3/8-13-100	300217	13	DS	100	20	22	6
KHM 3/8-14-100	300218	14	DS	100	21	22	6
KHM 3/8-15-100	300219	15	DS	100	22	22	7
KHM 3/8-16-100	300220	16	DS	100	24	22	7
KHM 3/8-17-100	300221	17	DS	100	25	22	7
KHM 3/8-8-150	300252	8	DS	150	13	19	4
KHM 3/8-10-150	300254	10	DS	150	16	19	4
KHM 3/8-11-150	300255	11	DS	150	17.5	19	5
KHM 3/8-12-150	300256	12	DS	150	18.5	19	5
KHM 3/8-13-150	300257	13	DS	150	20	22	6
KHM 3/8-14-150	300258	14	DS	150	21	22	6
KHM 3/8-15-150	300259	15	DS	150	22	22	7
KHM 3/8-16-150	300260	16	DS	150	24	22	7
KHM 3/8-17-150	300261	17	DS	150	25	22	7
KHM 3/8-8-200	300312	8	DS	200	13	19	4
KHM 3/8-9-200	300313	9	DS	200	15	19	4
KHM 3/8-10-200	300314	10	DS	200	16	19	4
KHM 3/8-12-200	300316	12	DS	200	18.5	19	5
KHM 3/8-13-200	300317	13	DS	200	20	22	6
KHM 3/8-14-200	300318	14	DS	200	21	22	6
KHM 3/8-15-200	300319	15	DS	200	22	22	7

Custom-made products

INFO

Do you need individual special sockets? We also manufacture special tools according to drawings. Please contact us. We will be happy to provide you with a non-binding offer.





Power Sockets with Sleeve Drive – Square Drive 3/8" 3/8



Model	Item	Torx	Form	L	D1	D2	L2
	No.	#		mm	mm	mm	mm
KH 3/8-T9	300450	Т9	ES	75	-	22	2
KH3/8-T10	300451	T10	ES	75	-	22	2.8
KH 3/8-T15	300452	T15	ES	75	-	22	2.8
KH 3/8-T20	300453	T20	ES	75	-	22	2.8
KH 3/8-T25	300454	T25	ES	75	-	22	3
KH 3/8-T27	300455	T27	ES	75	-	22	3
KH 3/8-T30	300456	T30	ES	75	-	22	3.8
KH 3/8-T40	300457	T40	ES	75	-	22	3.8
KH 3/8-T45	300458	T45	ES	75	-	22	4.3
KH 3/8-T47	300459	T47	ES	75	-	22	5
KH 3/8-T50	300460	T50	ES	75	-	22	5
KH 3/8-T55	300461	T55	ES	75	_	22	5



Hex Dri	ver (Alle	n)					
Model	Item No.	A/F mm	Form	L mm	D1 mm	D2 mm	L2 mm
KH 3/8-A3	300350	3	ES	75	_	22	11
KH 3/8-A4	300351	4	ES	75	-	22	11
KH 3/8-A5	300352	5	ES	75	-	22	11
KH 3/8-A6	300353	6	ES	75	-	22	11
KH 3/8-A7	300354	7	ES	75	-	22	16
KH 3/8-A8	300355	8	ES	75	-	22	16
KH 3/8-A9	300356	9	ES	75	-	22	16
KH3/8-A10	300357	10	ES	75	-	22	16
KH 3/8-A11	300358	11	ES	75	-	22	16
KH 3/8-A12	300359	12	ES	75	-	22	16
KH3/8-A13	300360	13	ES	75	-	22	16
KH3/8-A14	300361	14	ES	75	-	22	16
KH3/8-A15	300362	15	ES	75	-	22	16
KH3/8-A16	300363	16	ES	75	-	22	16



1/2 **Power Sockets with Sleeve Drive** – Square Drive 1/2"



ACTION

O6-point	: – norma	al						O6-point	– XL						
Model	Item	A/F	Form	L	D1	D2	L2	Model	Item	A/F	Form	L	D1	D2	L2
	No.	mm		mm	mm	mm	mm		No.	mm		mm	mm	mm	mm
KH 1/2-12	310010	12	AS	52	20	25	12	KH1/2-10-100	310050	10	DS	100	17	25	12
KH 1/2-13	310011	13	AS	52	21	25	12	KH1/2-12-100	310051	12	DS	100	19.5	25	12
KH1/2-14	310012	14	AS	52	22.5	25	12	KH1/2-13-100	310052	13	DS	100	20.5	25	12
KH1/2-15	310013	15	AS	52	23.7	30	12	KH1/2-14-100	310053	14	DS	100	21.5	25	12
KH 1/2-16	310014	16	AS	52	25	30	12	KH1/2-15-100	310054	15	DS	100	22.5	25	12
KH 1/2-17	310015	17	AS	52	26	30	12	KH1/2-17-100	310055	17	DS	100	25	25	13
KH 1/2-18	310016	18	AS	52	27.5	30	12	KH1/2-19-100	310056	19	DS	100	28	25	13
KH1/2-19	310017	19	AS	52	28.7	30	12	KH1/2-10-150	310110	10	DS	150	17	25	12
KH 1/2-21	310018	21	BS	52	30	30	12	KH1/2-12-150	310111	12	DS	150	19.5	25	12
KH 1/2-22	310019	22	CS	52	32	30	12	KH1/2-13-150	310112	13	DS	150	20.5	25	12
KH 1/2-23	310020	23	CS	52	32	30	12	KH1/2-14-150	310113	14	DS	150	21.5	25	12
KH 1/2-24	310021	24	CS	52	35	30	12	KH 1/2-15-150	310114	15	DS	150	22.5	25	12
KH 1/2-25	310022	25	CS	57	36	30	12	KH 1/2-17-150	310115	17	DS	150	25	25	13
KH1/2-27	310023	27	CS	57	39	30	12	KH 1/2-19-150	310116	19	DS	150	28	25	13
KH1/2-30	310024	30	CS	62	42	30	12	KH 1/2-10-200	310150	10	DS	200	17	25	12
KH 1/2-32	310025	32	CS	62	44	30	12	KH 1/2-12-200	310151	12	DS	200	19.5	25	12
								KH 1/2-13-200	310152	13	DS	200	20.5	25	12
								KH1/2-14-200	310153	14	DS	200	21.5	25	12
								KH 1/2-15-200	310154	15	DS	200	22.5	25	12
7								KH 1/2-17-200	310155	17	DS	200	25	25	13
								KH1/2-19-200	310156	19	DS	200	28	25	13



Form AS

O-Ring

ation availa e 24 / 7 on ır website.

Model	Item No.	Torx #	Form	L mm	D1 mm	D2 mm	L2 mm
KH1/2-E10	310450	E10	AS	52	14	25	7.5
KH1/2-E11	310451	E11	AS	52	15	25	8
KH1/2-E12	310452	E12	AS	52	16	25	8.5
KH 1/2-E14	310453	E14	AS	52	18	25	10
KH 1/2-E16	310454	E16	AS	52	20	25	11
KH1/2-E18	310455	E18	AS	52	22	25	12.5
KH 1/2-E20	310456	E20	AS	52	25	30	14
KH 1/2-E22	310457	E22	AS	52	27	30	15
KH1/2-E24	310458	E24	AS	52	29	30	16.5

Form BS

Application advise

kes working more difficult.

Worn sockets cause a loss of power and also wear out the square

drive of the tool. This also causes increasing vibrations, which ma-

Worn power sockets should therefore be replaced at an early stage.

INFO

Custom-made products

INFO

Do you need individual special sockets? We also manufacture special tools according to drawings. Please contact us. We will be happy to provide you with a non-binding offer.

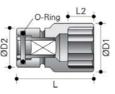








Form CS



O-Ring Magnetic ØD2 L

Form DS

www.zemo-tools.de



1/2 **Power Sockets with Sleeve Drive** – Square Drive 1/2"



O6-point	– with I	nagn	et				
Model	Item No.	A/F mm	Form	L mm	D1 mm	D2 mm	L2 mm
KHM 1/2-6	310406	6	AS	52	13	25	5
KHM 1/2-7	310407	7	AS	52	14	25	5
KHM 1/2-8	310408	8	AS	52	15	25	7
KHM 1/2-9	310409	9	AS	52	16	25	7
KHM 1/2-10	310410	10	AS	52	17.5	25	8
KHM 1/2-11	310411	11	AS	52	18.5	25	9
KHM 1/2-12	310412	12	BS	52	20	25	12
KHM 1/2-13	310413	13	AS	52	21	25	12
KHM 1/2-14	310414	14	AS	52	22.5	25	12
KHM 1/2-15	310415	15	AS	52	23.5	30	12
KHM 1/2-16	310416	16	AS	52	25	30	12
KHM 1/2-17	310417	17	AS	52	26	30	12
KHM 1/2-18	310418	18	AS	52	27.5	30	12
KHM 1/2-19	310419	19	AS	52	28.5	30	12
KHM 1/2-20	310420	20	BS	52	30	30	12
KHM 1/2-21	310421	21	CS	52	31	30	12
KHM 1/2-22	310422	22	CS	52	32	30	12
KHM 1/2-23	310423	23	CS	52	34	30	12
KHM 1/2-24	310424	24	CS	52	35	30	12
KHM 1/2-25	310425	25	CS	57	36	30	12
KHM 1/2-26	310426	26	CS	57	38	30	12
KHM 1/2-27	310427	27	CS	57	38.5	30	12



6-point – deep – with magnet								
Model	ltem No.	A/F mm	Form	L mm	D1 mm	D2 mm	L2 mm	
KHM 1/2-10T	310330	10	FS	100	17,5	25	5	
KHM 1/2-13T	310333	13	FS	100	21	25	6	
KHM 1/2-16T	310336	16	FS	100	25	30	7	
KHM 1/2-17T	310337	17	FS	100	26	30	7	
KHM 1/2-19T	310339	19	FS	100	28,5	30	8	

6-point	– XL – \	with r	nagne	t			
Model	ltem	A/F	Form	L	D1	D2	L2
	No.	mm		mm	mm	mm	mm
KHM 1/2-10-100	310210	10	DS	100	17.5	25	4
KHM 1/2-11-100	310211	11	DS	100	18.5	25	5
KHM 1/2-12-100	310212	12	DS	100	20	25	5
KHM 1/2-13-100	310213	13	DS	100	21	25	6
KHM 1/2-14-100	310214	14	DS	100	22.5	25	6
KHM 1/2-15-100	310215	15	DS	100	23.5	30	7
KHM 1/2-16-100	310216	16	DS	100	25	30	7
KHM 1/2-17-100	310217	17	DS	100	26	30	7
KHM 1/2-18-100	310218	18	DS	100	27.5	30	8
KHM 1/2-19-100	310219	19	DS	100	28.5	30	8
KHM 1/2-10-150	310250	10	DS	150	17.5	25	12
KHM 1/2-11-150	310251	11	DS	150	18.5	25	12
KHM 1/2-12-150	310252	12	DS	150	20	25	12
KHM 1/2-13-150	310253	13	DS	150	21	25	12
KHM 1/2-14-150	310254	14	DS	150	22.5	25	12
KHM 1/2-15-150	310255	15	DS	150	23.5	30	12
KHM 1/2-16-150	310256	16	DS	150	25	30	13
KHM 1/2-17-150	310257	17	DS	150	26	30	13
KHM 1/2-18-150	310258	18	DS	150	27.5	30	13
KHM 1/2-19-150	310259	19	DS	150	28.5	30	13
KHM 1/2-10-200	310310	10	DS	200	17.5	25	12
KHM 1/2-11-200	310311	11	DS	200	18.5	25	12
KHM 1/2-12-200	310312	12	DS	200	20	25	12
KHM 1/2-13-200	310313	13	DS	200	21	25	12
KHM 1/2-14-200	310314	14	DS	200	22.5	25	12
KHM 1/2-15-200	310315	15	DS	200	23.5	30	12
KHM 1/2-16-200	310316	16	DS	200	25	30	13
KHM 1/2-17-200	310317	17	DS	200	26	30	13
KHM 1/2-18-200	310318	18	DS	200	27.5	30	13
KHM 1/2-19-200	310319	19	DS	200	28.5	30	13



ACTION

Power Sockets with Sleeve Drive – Square Drive 1/2" 1/2



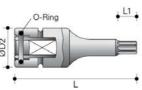
Hex Dr	iver (Alle	en)						Torx®	Driver (TX)					
Model	ltem No.	A/F mm	Form	L mm	D1 mm	D2 mm	L2 mm	Model	ltem No.	Torx #	Form	L mm	D1 mm	D2 mm	L2 mm
KH 1/2-A3	310350	3	ES	75	-	25	11	KH 1/2-T20	310510	T20	ES	75	_	25	2,8
KH 1/2-A4	310351	4	ES	75	-	25	11	KH 1/2-T25	310511	T25	ES	75	-	25	3
KH 1/2-A5	310352	5	ES	75	-	25	15	KH 1/2-T27	310512	T27	ES	75	_	25	3
KH1/2-A6	310353	6	ES	75	-	25	15	KH1/2-T30	310513	T30	ES	75	_	25	3,8
KH 1/2-A7	310354	7	ES	75	-	25	20	KH 1/2-T40	310514	T40	ES	75	-	25	3,8
KH 1/2-A8	310355	8	ES	75	-	25	25	KH 1/2-T45	310515	T45	ES	75	-	25	4,3
KH 1/2-A9	310356	9	ES	75	-	25	25	KH 1/2-T47	310516	T47	ES	75	_	25	5
KH1/2-A10	310357	10	ES	75	-	25	25	KH 1/2-T50	310517	T50	ES	75	-	25	5
KH 1/2-A11	310358	11	ES	75	-	25	25	KH 1/2-T55	310518	T55	ES	75	_	25	5,5
KH 1/2-A12	310359	12	ES	75	-	25	25	KH1/2-T60	310519	T60	ES	75	-	25	8
KH1/2-A13	310360	13	ES	75	-	25	25	KH1/2-T70	310520	T70	ES	75	_	25	9,4
KH1/2-A14	310361	14	ES	75	-	25	25	KH 1/2-T80	310521	T80	ES	75	-	25	10,5
KH 1/2-A15	310362	15	ES	75	_	25	25	KH 1/2-T90	310522	T90	ES	75	-	25	11,8
KH 1/2-A16	310363	16	ES	75	-	25	25	KH 1/2-T100	310523	T100	ES	75	-	25	13,1
KH 1/2-A17	310364	17	ES	75	-	25	25								
KH 1/2-A18	310365	18	ES	75	-	25	25								
KH1/2-A19	310366	19	ES	75	-	25	25								

Custom-made products

INFO

Do you need individual special sockets? We also manufacture special tools according to drawings. Please contact us. We will be happy to provide you with a non-binding offer.

Form ES

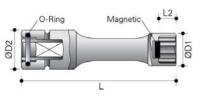


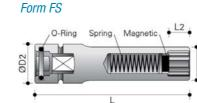


Form AS



Form DS







mation av ble 24 / 7 our we

46

Phone: +49 40 303 989 100 • e-Mail: info@zemo-tools.de





Application advise

INFO

Worn sockets cause a loss of power and also wear out the square drive of the tool. This also causes increasing vibrations, which makes working more difficult.

Worn power sockets should therefore be replaced at an early stage.





Power Sockets with Sleeve Drive – Square Drive 3/4" 3/4

L2

mm

12

12

14

16

16

16

16

16

16

20

20

20

20

20

20

20

20

22

22

23

23

44

44

44

44

44

44

44

44

44

44

44

44

44

44

44

54

54



KH 3/4-22

KH 3/4-23

KH 3/4-24

KH 3/4-26

KH 3/4-27

KH 3/4-28

KH3/4-29

KH 3/4-30

KH 3/4-32

KH 3/4-33

KH 3/4-34

KH 3/4-35

KH 3/4-36

KH 3/4-38

KH3/4-41

KH3/4-46

KH 3/4-50

24						
O6-point	t – norm	nal				
Model	Item	A/F	Form	L	D1	D2
	No.	mm		mm	mm	mr
KH 3/4-17	311010	17	AS	65	31	44
KH 3/4-18	311011	18	AS	65	32	44
KH 3/4-19	311012	19	AS	65	33	44
KH 3/4-21	311013	21	AS	65	35	44

22

23

24

26

27

28

29

30

32

33

34

35

36

38

41

46

50

AS

AS

AS

AS

AS

BS

CS

65

65

65

65

65

68

68

68

70

70

70

70

70

72

72

77

77

37

38

39

41

43

44

45

47

49

51

52

53

54

57

60

67

71

311014

311015

311016

311017

311018

311019

311020

311021

311022

311023

311024

311025

311026

311027

311028

311029

311030





Model	Item	A/F	Form	L	D1	D2	L2
	No.	mm		mm	mm	mm	mm
KHM 3/4-13	311213	13	AS	65	24,5	44	12
KHM 3/4-14	311214	14	AS	65	25,5	44	12
KHM 3/4-15	311215	15	AS	65	27	44	12
KHM 3/4-16	311216	16	AS	65	28	44	12
KHM 3/4-17	311217	17	AS	65	30	44	12
KHM 3/4-18	311218	18	AS	65	31	44	12
KHM 3/4-19	311219	19	AS	65	32	44	14
KHM 3/4-20	311220	20	AS	68	34	44	14
KHM 3/4-21	311221	21	AS	68	35	44	16
KHM 3/4-22	311222	22	AS	68	37	44	16
KHM 3/4-23	311223	23	AS	68	38	44	16
KHM 3/4-24	311224	24	AS	68	39	44	16
KHM 3/4-25	311225	25	AS	69	41	44	16
KHM 3/4-26	311226	26	AS	69	42	44	16
KHM 3/4-27	311227	27	AS	69	43	44	16



Model

KH3/4-A10

KH 3/4-A12

KH 3/4-A14

KH 3/4-A16

KH 3/4-A17

KH 3/4-A19

KH 3/4-A22

KH3/4-A24

KH 3/4-A27

KH 3/4-A30

KH 3/4-A32

KH 3/4-A33

KH 3/4-A36

KH 3/4-A38

Hex Driver (Allen)

Item

No.

311110

311111

311112

311113

311114

311116

311118

311119

311120

311121

311122

311123 38

311115 19

311117 24

A/F

mm

10

12

14

16

17

22

27

30

32

33

36

Form

ES

mm

100

100

100

100

100

100

100

100

100

100

100

100

100

100

mm

_

_

_

_

_

_

_

D2

mm

44

44

44

44

44

44

44

44

44

44

44

44

44

44

L2

mm

20

20

20

20

20

20

20

20

20

20

20

20

20

20

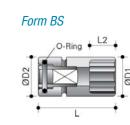
24.00	
	C.

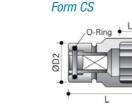
Torx®	E						
Model	ltem No.	Torx #	Form	L mm	D1 mm	D2 mm	L2 mm
KH 3/4-E18	311150	E18	AS	65	26	44	12,5
KH 3/4-E20	311151	E20	AS	65	28	44	14
KH 3/4-E22	311152	E22	AS	65	31	44	15
KH 3/4-E24	311153	E24	AS	65	33	44	16,5

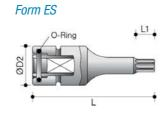
Form AS	
O-Ring	<u>↓ L2</u>



48











F ACTION Power Sockets with Sleeve Drive – Adaptors



Extensions Model Item Sq. | Form | D2 | L2 No. mm | mm inch mm mm | KHV 3/8-75 312010 3/8 F 75 _ 22 _ KHV 3/8-125 312011 125 22 3/8 F -_ KHV 3/8-250 250 312012 3/8 F _ 22 _ KHV 1/2-75 1/2 F 75 312013 _ 25 _ KHV 1/2-125 125 25 312014 1/2 F _ _ KHV 1/2-175 312015 1/2 F 175 25 _ _ KHV 1/2-250 312016 1/2 F 250 _ 25 _ KHV 3/4-175 312017 F 175 -44 _ 3/4 KHV 3/4-250 3/4 250 44 312018 F _ _ KHV 3/4-330 312019 3/4 F 330 _ 44 _

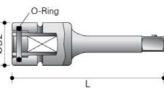
Rubber	ring an	d loci	king p	in			
Model	ltem No.	Sq. inch	Form	L mm	D1 mm	D2 mm	L2 mm
RS-3/8	222050	3/8	-	-	-	-	-
RS-1/2	240510	1/2	-	-	-	-	-
RS-3/4	250810	3/4	-	-	-	-	-

Custom-made produc

INFO

Do you need individual special sockets? We also manufacture special tools according to drawings. Please contact us. We will be happy to provide you with a non-binding offer.

Form F





Phone: +49 40 303 989 100 • e-Mail: info@zemo-tools.de





Quick-change holder

Model	ltem No.	in inch	out inch	L mm	D1 mm	D2 mm	L2 mm
KHQC 3/8-3/8	314511	3/8	3/8	75	-	19	-
KHQC 3/8-3/8L	314514	3/8	3/8	100	-	19	-
KHQC 3/8-1/2	314509	3/8	1/2	80	-	20	-
KHQC 1/2-3/8	314512	1/2	3/8	75	-	25	-
KHQC 1/2-1/2	314513	1/2	1/2	100	-	25	-
KHQC 3/4-1/2	314510	3/4	1/2	90	-	44	-
KHQC 3/4-3/4	314515	3/4	3/4	125	-	44	-



O Bit holder

Model	ltem No.	Sq. inch	Hex inch	L mm	D1 mm	D2 mm	L2 mm
KHQC 3/8-H1/4	313585	3/8	1/4	52	-	22	-
KHQC 3/8-H7/16	313591	3/8	7/16	62	-	22	-
KHQC 1/2-H1/4	313583	1/2	1/4	60	_	25	-
KHQC 1/2-H7/16	313593	1/2	7/16	70	-	25	-
KHQC 3/4-H7/16	313595	3/4	7/16	80	_	44	_

Application advise

INFO

Worn sockets cause a loss of power and also wear out the square drive of the tool. This also causes increasing vibrations, which makes working more difficult.

Worn power sockets should therefore be replaced at an early stage.





Accessories – Protective caps, batteries, chargers, etc.

Protective rubber caps

10100111011	
- 5-	
	-
-	
for type	Item No.
BB 200 D-325	33116-B200D-01
BB 200 D-350	33116-B200D-02
BL-22	0351-0029-00-01
BPL-1820	0446-0029-00-01
e-M 500	0368-0029-00-01
e-M700	0368-0029-00-01
e-M 900	0368-0029-00-01
e-M1100	0378-0029-00-01
RRI- 30/40/50 (A/T)	I 40-109-A05
RI-40X/50X	I 40X-109
RRI-60X	I 60X-109
RRI-60 (A/T/AT)	I 40X-109
RI-70 (T)	I 70-109-A05
RRI-80 (T)	I 80-109-A05
RI-90 (T)	I 90-109-A05
RI-100 (T)	I 100-109-A05
RI-130 (T)	I 130-109-A05
RI-150 (T)	I 150-109-A05
RI-180 (T)	I 180-109-A05
RI-200 (T)	1 200-109
RI BIM-15T	140RK
RI BIM-25T	I70RK
RI BIM-35 T	I70RK
RI BIM-45 T	I80RK
RI BIM-65T	32399-001
TKa 60	0186-0029-00-00
TKa 70	0186-0029-00-00
FKa 80	0193-0029-00-00
TKa 90	0181-0029-00-00
FKa 110/111	0187-0029-00-00
TKa 120	0342-0029-00-00
Ka 140	0341-0029-00-00
TKa 150	0343-0029-00-00
·-41	0161-0029-00-00
′-46	0160-0029-00-00
·-56	0159-0029-00-00
′-61	0158-0029-00-00
-70	0135-0029-00-00
(-90	0141-0029-00-00
/-100	0334-0029-00-00
(-130	0335-0029-00-00
/-140	0412-0029-00-00
(-T40	0169-0029-00-00
	0101 0000 00 00

for type	Item No.
Y-T55/56	0164-0029-00-00
Y-T70	0166-0029-00-00
Y-T90	0167-0029-00-00
YBX-50	0928-0029-00-00
YBX-600 T	0351-0029-00-00
YBX-800 T	0352-0029-00-00
YED-200	0409-0029-00-00
YEX-120	0093-0029-00-00
YEX-150	0093-0029-00-00
YEX-501	0260-0029-00-00
YEX-701	0143-0029-00-00
YEX-901	0261-0029-00-00
YEX-1400	0323-0029-00-00
YEX-1900	0321-0029-00-00
YEX-3000	0407-0029-00-00
YLa 60	0189-0029-00-00
YLa 70	0189-0029-00-00
YLa 80	0191-0029-00-00
YLa 90	0188-0029-00-00
YLa 110	0190-0029-00-00
YLa 120	0345-0029-00-00
YLa 140	0346-0029-00-00
YLT(X) 50	0371-0029-00-00
YLT(X) 60	0371-0029-00-00
YLT(X) 70	0372-0029-00-00
YLT(X) 80	0372-0029-00-00
YLT(X) 110	0379-0029-00-00
YLT(X) 120	0380-0029-00-00
YLT(X) 140	0381-0029-00-00
YLT(X) 150	0382-0029-00-00
YS-e 600	0444-0029-00-00
YS-e 800	0445-0029-00-00
YS-e 900	0446-0029-00-00
YS-е 950	0447-0029-00-00
YX-180	0089-0029-00-00
YX-280	0081-0029-00-00
YX-380	0086-0029-00-00
YX-500	0077-0029-00-01
YX-700	0129-0029-00-01
YX-900	0237-0029-00-01
YX-1100	0241-0029-00-00
YX-1400	0322-0029-00-00
YX-1900	0320-0029-00-00
YX-2400	0406-0029-00-00
YX-3000	0405-0029-00-00
YZ-N(P) 600	0454-0029-00-00
YZ-N(P) 800	0455-0029-00-00
YZ-N(P) 900	0456-0029-00-00
YZ-N(P) 950	0457-0029-00-00
YZ-T 600	0454-0029-00-00
YZ-T 800	0455-0029-00-00
YZ-T 900	0456-0029-00-00
YZ-T 950	0457-0029-00-00

	L		_
 ЭΤ	te	rio	C
 αι	15		

Dallenes			
Model	Description	for Series	Anna I
BB 200 D-325, BB 200 D-350	20 Volt / 2.5 Ah, Li-Ion 20 Volt / 5.0 Ah, Li-Ion	RRI BIM-T	
BPL-1820	18 Volt / 2.0 Ah, Li-Ion with LED	YS-e, YZ-N, YZ-NP, YZ-T	
BL-22	22,2 Volt / 1.5 Ah, Li-Ion with LED	YBX-T	

Charger

ontai goi			
Model	Item No.	Suitable for battery	
B84192B + cable E86B-VD	420450-EU	BB200E-320, BB200D-325, BB200E-340, BB200D-350	-
BC 200	420789	BL-22	
BC 0075 G	(obsolet)	BPL-1820	
BC 2075 MX	NEW	BPL-1820	

Tool Holster

Model	Item No.	Version
Holster black	793106	Rubber with steel core
Holster blue	797864	All-plastic

QC coupling

Model	Item No.	Description	Telefeler
3/8", 1/2" square drive	on req.	-	
Cable/Hose Prote	ection Set		
Model	Item No.	Description	(L))
for EC impulse wrenches	on req.	-	
			11 -1
Air Treatment			States.
Model	Item No.	Description	
Various combinations, filters, oilers, water	misc	see separate brochure	ů.

Spiral Hoses & Couplings

separators

Model	Item No.	Description	Carter Manual Sol
for impulse wrenches	misc	see separate brochure	1-
Spring Balancer	S		the
Model	Item No.	Description	



Accessories – Maintenance kits, oils, fluids

Maintenance Kits *



nance kit: O-rings, support rings

and springs for the pulse blades.

Due to the uncomplicated design

(two plates with compression

spring, sealing of the shaft, im-

pulse mechanism with cooling),

the hydraulic impulse mechanism

is reliable and easy to maintain.

A vacuum pump (YEVP-1) and an

oil tank (YEVP1T) are recommen-

ded for independent professional

Gauge

Item No.

130 RK

130 DRK

130 SRK

130 SDRK

IS 30 SRK

IS 30 RK

140 RK

140 DRK

140 SRK

140 SDRK

IS 40 SRK

IS 40 RK

150 RK

150 DRK

150 RRK

150 RDRK

150 SRK

150 SDRK

IS 50 SRK

IS 50 RK

0377-0991-00-99

0377-0991-00-99

0368-0991-00-99

0378-0991-00-99

maintenance.

for type

e-M 500

e-M700

e-M 900

e-M1100

RRI-30

RRI-30A

RRI-30S

RRI-30 SA

RRI-30 ST

RRI-30 T

RRI-40 (X)

RRI-40 A (X

RRI-40S

RRI-40 SA

RRI-40 ST

RRI-40 T

RRI-50 (X)

RRI-50 A (X

RRI-50 R

RRI-50 RA

RRI-50S

RRI-50 SA

RRI-50 ST

RRI-50 T



Vacuum Pump

RRI-60S 160 SRK RRI-60 SA 160 SDRK RRI-60 ST IS 60 SRK IS 60 RK RRI-60 T RRI-70 170 RK RRI-70A 170 DRK RRI-70 R 170 RRK RRI-70 RA 170 RDRK RRI-70 RG 170 RGRK RRI-70 RH 170 RHRK RRI-70S 170 SRK RRI-70 SA 170 SDRK RRI-70 ST IS 70 SRK RRI-70T IS 70 RK RRI-80 180 RK IS 80 RHRK RRI-80 RH RRI-80 ST IS 80 SRK RRI-80T IS 80 RK RRI-90 190 RK RRI-90 T IS 90 RK RRI-100 1100 RK RRI-100 T IS 100 RK RRI-130 1130 RK RRI-130 T IS 130 RK RRI-150 1150 RK RRI-150 T IS 150 RK RRI-180 1180 RK RRI-180 T IS 180 RK RRI-200 1200 RK RRI-200 T IS 200 RK RRI BIM-15 T 140 RK RRI BIM-25 T 170 RK RRI BIM-35 T 170 RK RRI BIM-45 T 180 RK-YO RRI-BIM-65T TKa 60 0186-0991-00-99 TKa 70 0186-0991-00-99 TKa 80 0193-0991-00-99 TKa 90 0181-0991-00-99 TKa 110 0187-0991-00-99 TKa 120 0342-0991-00-99 TKa 140 0341-0991-00-99 TKa 150 0304-0991-00-99 Y-41 0095-0991-00-99 Y-46 0273-0991-01-99 Y-56 0259-0991-01-99 Y-61 0259-0991-01-99 Y-70 0135-0991-03-99 Y-90 0141-0991-00-99 Y-100 0334-0991-01-99 Y-130 0335-0991-00-99 Y-140 0412-0991-02-09



Note: The spare parts in the service kits are for hydraulic replacement only. When replacing, follow the exact filling instructions to achieve optimum performance and minimum hydraulic wear

www.zemo-tools.de

Y-T45

0164-0029-00-00



Item No.

160 RK 160 DRK

160 RRK

160 RDRK

for type	ltem No.
YBX-1	0259-0991-01-99
YBX-50	0259-0991-01-99
YBX-600 T	0189-0991-00-99
YBX-800 T	0191-0991-00-99
YED-200	0409-0991-00-99
YED-240 S	0411-0991-01-99
YEX-120	0089-0991-01-99
YEX-120	0089-0991-01-99
YEX-150	0086-0991-01-99
YEX-500 S	0077-0991-02-99
YEX-701	0143-0991-00-99
YEX-901	0237-0991-01-99
YEX-1400	0323-0991-00-99
YEX-1900	0320-0991-00-99
YEX-3000	0405-0991-00-99
YLa60	0199-0991-01-99
YLa70	0189-0991-00-99
YLa 80	0191-0991-00-99
YLa 90	0188-0991-00-99
YLa110	0190-0991-00-99
YLa120	0345-0991-00-99
YLa140	0346-0991-00-99
YLT 80	0373-0991-01-99
YLT110	0379-0991-01-99
YLT 120	0380-0991-01-99
YLT 140	0381-0991-01-99
YLT 150	0382-0991-01-99
YLTX 50	0389-0991-00-99
YLTX 60	0390-0991-00-99
YLTX 70	0391-0991-00-99
YLTX 80	0392-0991-00-99
YLTX 110	0395-0991-00-99
YLTX 120	0396-0991-00-99
YLTX 140	0398-0991-00-99
YLTX 150	0399-0991-00-99
YS-e 600	0186-0991-00-99
YS-e 800	0186-0991-00-99
YS-e 900	0181-0991-00-99
YS-e 950	0187-0991-00-99
YX-80	0095-0991-00-99
YX-180	0089-0991-01-99
YX-280	0089-0991-01-99
YX-380	0086-0991-01-99
YX-500 S (C)	0086-0991-01-99
YX-500	0077-0991-02-99
YX-700 (S)	0129-0991-00-99
YX-700 C	0281-0991-01-99
YX-900	0237-0991-01-99
YX-1100	0237-0991-01-99
YX-1400	0322-0991-00-99
YX-1400 YX-1900	0322-0991-00-99
YX-1900 YX-2400	0320-0991-00-99
YX-3000	0405-0991-00-99
YX-4500	0722-0991-00-99
YZ-N(P) 600 YZ-N(P) 800	0186-0991-00-99
V/ MILL OUT	0186-0991-00-99

for type	Item No.
YZ-N(P) 900	0181-0991-00-99
YZ-N(P) 950	0187-0991-00-99
YZ-T 600	0186-0991-00-99
YZ-T 800	0186-0991-00-99
YZ-T 900	0181-0991-00-99
YZ-T 950	0187-0991-00-99

Maintenance service

In addition to many years of experience, ZEMO has all the necessary assembly/disassembly tools and offers regular maintenance for your impulse wrenches. If you are interested, please contact us.

Compressed-air oil

Good quality compressed air is vital for every pneumatic tool. The air must always be clean and dry and usually also lightly oiled. Low-oil tools can save up to 80% compressed air oil, which also improves the guality of the breathing air accordingly.

Before putting an impulse wrench into operation, please fill 1-3 drops of acid- and resin-free compressed air oil into the air inlet of the tool.

Pneum./Air Oil	ATUS OUF ATUS OU ATUS OU ATUS OU ATUS OU ATUS OU
for type	Item No.
All pneumatic tools	353010
Hydraulic Fluid	How
for type	Item No.
RRI Impulse wrenches	01-0507
Yokota impulse tools	792156





Accessories - Tool holster

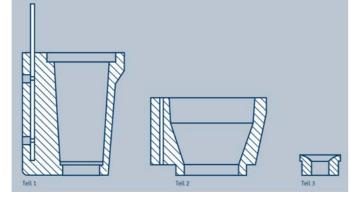


Rubber Holster

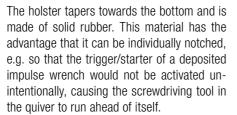
Universal tool holster for all machine-driven tools such as straight screwdrivers, angle screwdrivers, pistol screwdrivers, grinders, etc.

The tools stored in the holder are always within reach and are protected from external influences at the same time. A free workspace ensures increased safety. The holder is made of solid rubber and tapers towards the bottom.

For slim tools (e.g. straight screwdrivers) there is an optional special insert for narrowing the holder.



- ► Hard rubber with steel core.
- ▶ 3-piece (standard).
- ▶ Weight approx. 1.5 kg.
- ► Fixing with 2 screws M6.



The rubber quiver is always supplied in 3 parts; thus, depending on the dimensions of the tool, the upper and/or lower rubber part can be omitted. The fastening, e.g. to a workbench, is done by means of two M6 screws.





Accessories - Tool holder





TH – Tool Holder						
Model	ltem No.	ø mm				
TH001	Y61022-001	42				
TH002	Y61022-002	47				
TH003	Y61022-003	58				
TH004	Y61022-004	73				

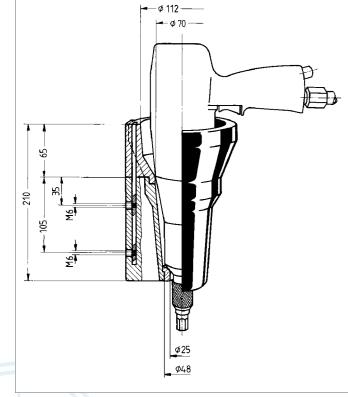
TH Teel Helder



TH - Tool Holder

Model	Item No.
TH005	Y61022-005







Model	Item No.	Weight kg	Variant (pcs)
WK-3	793106	1	3





ZEMO

www.zemo-tools.de



RRI-SP0502, RRI-SP11602, RRI-SP10902, RRI-SP21704, RRI-SP21104, RRI-SP20705, RRI-SP31706, RRI-SP31108, RRI-SP30710, RRI-SP30511, Y-41A(JQ), Y-46A(E)(JQ), Y-56A(E)(JQ), Y-61A(E) YS-E600, YS-E800, YS-E900, YS-E950, TKa60(A), TKa70(A), TKa80(A), YEX120(A), YEX150(A), RRI-30T(AT), RRI-40T(AT), RRI-50T(AT), RRI-60T(AT), RRI-30(A), RRI-40X(AX), RRI-50X(A), RRI-60(AX), YLTX50A, YLTX60A, YLTX50E, YLTX60E, YLT60AL(EL), YLTX70A(E), YLT70AL(EL), YLa60A(JQ), YLa70A(JQ), YLa80A(JQ), YLa60E(JQ), YLa70E(JQ), YLa80E(JQ) RRI-BS3, RRI-BS6, RRI-BS9, RRI-BI32T, RRI-BI55T, RRI-BI100T RRI-BI120T, RRI-BIM15(A)T, RRI-BIM25(A)T, RRI-BIM35T, RRI-BIM45T, TKa600(A), TKa700(A), TKa800, TKa90, TKa110, TKa120, RRI-70T(AT), RRI-80T, RRI-90T, RRI-70(A)/80/90, YLTX80E, YLT80EL, YLTX110E, YLT110EL, YLa90E, YLa110E, YLa120E, Y70E(JQ)

YS-M500, YS-M700, YS-M900, YS-M1100, TKa1110, TKa1200, TKa1400, TKa1500, TKa150, YEX-1400, RRI-100T, RRI-130T, RRI-150T, YLTX120E, YLT120EL, YLTX140E, YLT140EL, YLa140E, Y-140(JQ)

for type

RRI-BIM Series RRI-BS Series **RRI-BI Series RRI-BA Series**



Optional Components – Testers & Sensors



Yokota's YET series torque testers are spe- The measurement result is displayed by LED, cer. With other measuring devices or connec-

YET series

Model	Item No.	Torque Range N∙m	Graduation N∙m	Weight (TXD) kg	Weight (AMP) kg
YET-501 C	420902	5 - 50	0,02	9,9	3,0
YET-2001 C	420915	20 - 200	0,1	10,0	3,0
YET-5001 C	420925	100 - 500	0,2	22,7	3,0
YET-10001 C	420930	200 - 1000	1,0	22,7	3,0

cially designed to test and determine the func- as are the pulses counted. Yokota has deter- tions the torque may deviate. tion and performance of impulse wrenches. mined the torques given in this brochure with The peak value reached is measured, selec- YET series testers at 0.63 MPa working prestable in clockwise or anti-clockwise rotation. sure. The YET testers have a static transdu-



The IQVu is the device of choice for measuring and collecting torque, angle, pulse count and force progression directly on the production line or in quality assurance. The 7-inch touch display shows all relevant information

Measuring System IQVu & CheckStar

Model	ltem No.	Torque Range N∙m	Angle	Weight (TXD) kg	Weight (AMP) kg
IQVu Plus	misc	-	У	n. a.	1,0
CheckStar Multi	misc	0,2 - 5000	option	0,2 - 5,7	-
CheckStar UTA	misc	0,2 - 5000	option	0,5 - 14	-
CheckStar IS	misc	0,2 - 3000	-	0,2 - 5,7	-

The icon-driven menu structure allows the production conditions. The low mass inertia of operator to quickly navigate from setup to CheckStars ensures accurate and repeatable quick measurement mode. CheckStar torque measurements of high-speed jumps, such as sensors set the standard for dynamic torque at the shut-off point of rotary and angle screand angle measurements with any type of wdrivers or the pulsing of impulse wrenches. non-impact screwdriver or nut runner. Check-Stars measure "in-line" between the assem-

Joint Kits Model

JK-875-06CR-28-0

JK-875-07CR-135-0

JK-875-08CR-271-0

JK-875-09CR-1017-0 C718159

at a glance during the measurement process. bly tool and the screw the actual torque under



bench and are suitable for use with rotary torque transducers for off-line testing of impulse ness. Care should be taken to both approxiwrenches.

JK-875-10CR-1695-0 C718157 1 10 Table Top Joint Kits are mounted on a work Each joint kit simulator can be configured in a as possible and not exceed the maximum torvariety of ways to approximate bolt drop hard- que capacity.

mate the hardness to be simulated as closely

tem No

C718150

C718155

C718158

1/4

3/8

1/2

3/4

24

18

18

20

(hard) N·m

28.25

100

271

1017

1695

13

19

24

36

46

M8 M12

M16

M24

M30

(Further items available.)

Max. C

(soft)

5.6

67.8

135.6

460

847

www.zemo-tools.de



Guide Values – for tightening torques

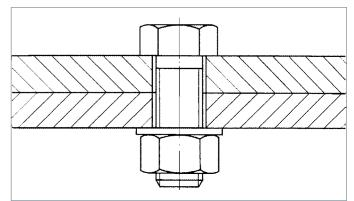
The torques given here are stan- It should be noted that the coeffidard values, valid for metric cient of friction, depending on the standard threads (ISO threads) surface condition of the screws according to DIN 13 and head and nuts as well as the lubricarest dimensions according to tion condition of the thread, has DIN 912, 931, 934, 6912, 7984, an influence on the stated values 7990. They result in an approx. and may have to be corrected. 90% utilisation of the screw yield point.

Nominal	A/F	A/F	Friction	Tighte	ning torque M _A f	for screw streng	oth class accore	ding to DIN 267,	ISO 898/1
Size	internal	external	coefficient	3.6	5.6	6.9	8.8	10.9	12.9
#	mm	mm	μ	N∙m	N∙m	N∙m	N∙m	N∙m	N∙m
M2	-	4	0.10 0.14	-	-	0.26 0.31	0.32 0.38	0.47 0.56	0.55 0.65
M 3	-	5,5	0.10 0.14	0.30 0.37	0.51 0.62	0.81 0.99	1.1 1.3	1.5 1.9	1.8 2.2
M 4	3	7	0.10 0.14	0.70 0.85	1.2 1.4	1.9 2.3	2.4 2.9	3.3 4.1	4.0 4.9
M5	4	8-9	0.10 0.14	1.4 1.7	2.3 2.8	3.6 4.5	4.9 6.0	7.0 8.5	8.0 10
M6	5	10	0.10 0.14	2.4 2.9	3.9 4.8	6.3 7.7	8.0 10	12 14	14 17
M 8	6	13-14	0.10 0.14	5.7 7.0	9.5 12	15 19	20 25	28 35	34 41
M10	8	15-17	0.10 0.14	11 14	19 23	30 37	40 49	56 69	67 83
M12	10	19-21	0.10 0.14	20 24	33 40	52 65	69 86	98 120	115 145
M14	12	22-23	0.10 0.14	31 39	52 64	83 105	110 135	155 190	185 230
M16	14	24-26	0.10 0.14	48 59	79 98	125 155	170 210	240 295	285 355
M18	14	27	0.10 0.14	66 81	110 135	175 215	235 290	330 405	395 485
M 20	17	30	0.10 0.14	92 115	155 190	245 305	330 410	465 580	560 690
M 22	17	34	0.10 0.14	125 165	205 260	330 415	445 550	620 780	750 930
M 24	19	36	0.10 0.14	160 200	265 330	425 530	570 710	800 1000	960 1200
M 27	-	41	0.10 0.14	235 295	390 490	630 780	840 1050	1200 1500	1400 1800
M 30	-	46	0.10 0.14	320 395	530 660	850 1050	1150 1450	1600 2000	1950 2400
M 33	-	50	0.10 0.14	430 540	720 900	1150 1450	1550 1900	2150 2700	2600 3250
M 36	-	55	0.10 0.14	550 690	920 1150	1500 1850	1950 2450	2750 3450	3300 4150











Product Groups

• Torque Application Tools

- Signaling
- Indicating
- Electronically monitored

Impulse Tools

- Battery tools
- Pneumatic tools
- EC systems

Torque Measurement

- Gauges
- Testers & Sensors
- Calibration equipment

Pneumatic Pliers

- Cutting
- Squeezing
- Assembling

Power Sockets

- w/o or with magnet
- w Sleeve Drive
- Adaptors

Insert-Bits

- Bits & Holders
- Nutsetter
- Adaptors

Handling Accs

- Air treatment
- Hoses & couplings
- Balancers

This catalogue replaces all previous editions. Images and technical specifications are correct at the time of going to press. Errors/changes excepted.

Issue: 2022-2023



ZEMO Vertriebs GmbH Ausschläger Weg 41 20537 Hamburg (Germany)







Edit 2023.28